



1999 PRODUCT INFORMATION GUIDE 4



TABLE OF CONTENTS

New for 1999	1
BLAZER AND THE MARKETPLACE	1
AFFINITY RELATIONSHIPS	14
BRAKES	12
CHEVROLET INTERNATIONAL	14
CHEVROLET SPORT UTILITY FAMILY	3
DESIGN AND MANUFACTURING	8
ENGINES	8
EXTERIOR/STRUCTURAL FEATURES	7
FEATURE AVAILIBILITY	16
FOUR WHEEL DRIVE SYSTEM	10
GENUINE CUSTOMER CARE	15
HISTORY	13
INTERIOR FEATURES	5
MODELS AND TRIM LEVELS	2
SAFETY AND SECURITY	4
SPECIFICATIONS	17
STEERING	11
Suspension	10
Transmissions	9
WHEELS AND TIRES	12
PHOTO ORDERING	20

1999 PRODUCT INFORMATION GUIDE

The state of the s





For Release: August 1, 1998

1999 CHEVY BLAZER ADDS UPSCALE NEW MODEL AND FEATURES

DETROIT — It's everything from a no-nonsense two-door to a luxuriously appointed four-door. And for 1999, Chevy Blazer is also a touch more refined, with a new up-level model and a variety of new comfort and convenience features.

"Today's sport utility owners are not only buying the performance and added security that comes with buying a truck, they're buying image," said Russ Clark, Blazer brand manager. "Whether they're driving off-road, or negotiating a crowded freeway, they want to know that Blazer can provide both ruggedness and refinement in one package."

Chevy Blazer's refinements for '99 start with new interior features, such as an eight-way power driver seat with memory and power passenger seat (standard on LT models), available steering wheel-mounted radio controls, uplevel Bose premium sound systems and multiple CD changer. Also available, a new six-way power driver and front-passenger seat (option only available on the LS 4-Door model).

Blazer also adds a standard flash-to-pass feature (allows driver to flash high-beam headlamps as a passing signal) and liftglass-ajar warning telltale light; content theft alarm on vehicles with Remote Keyless Entry; and available power heated exterior mirrors.

Blazer rounds out its "what's new list" with an optional Autotrac transfer case (4x4 models only). This system provides 100 percent rear-wheel drive until road conditions warrant a change.

NEW TRAILBLAZER MODEL

The TrailBlazer is an upscale Four-Door version aimed at buyers who crave the ultimate in style and comfort in a sport utility.

Clark said that TrailBlazer capitalizes on the fact that four-door buyers tend to be different than two-door buyers in the way they use their Blazers.

"Two door buyers are more likely to go off-road," said Clark. "That's why we created the Two-Door ZR2... a true off-road machine. Four-door buyers want the attributes of a truck, with a very refined, distinctive appearance... just like TrailBlazer."

TrailBlazer's special features include:

- A sporty, monotone exterior featuring the TrailBlazer name.
- Body-color front bumper and fascia, body-side moldings, rocker moldings and outside rearview mirrors.
- Special aluminum wheels with gold accents.
- Z85 Touring Suspension (four-wheel-drive models), which includes de Carbon gas shocks P235/75R15 on- /off-road WOL tires (4x4 models) and firmer spring rates for a sporty feel and tight handling.
- P235/70R15 all season B/W tires (2WD models)
- Special Two-Tone leather trim seats with embroidered logos on the head ests, and the TrailBlazer name embroidered on the door panels.
- Leather-wrapped steering wheel and unique floor mats.
- Floor-mounted transmission shifter.

According to Clark, the name "TrailBlazer" is appropriate for the truck that carved a new trail when it was introduced back in 1982.

"We created a new market when we introduced the S-10 Blazer," said Clark "Today's TrailBlazer offers a new level of refinement that builds on our top-of-the-line LT model in terms of styling and appearance."

Clark said that TrailBlazer represents a significant value when compared with similar competitive offerings currently available.

"I can tell you that the TrailBlazer Package will represent a great value," said Clark. "Our competitors charge an extra four grand for their top-of-the-line '98 models. The TrailBlazer package will be available on 4-Door LT models for less than two-thousand dollars."

###







2-Door Blazer ZR2 4x4.

4-Door Blazer LT 4x4.

BLAZER AND THE

Blazer offers today's sophisticated SUV buyer performance, safety, security and durability — all in one rugged yet refined package. Standard features like Blazer's Driver Control System, 4-wheel antilock brake system, four-wheel disc brakes and the available new Autotrac 4x4 system add up to increased driver confidence and security in virtually any driving situation.

Power is a Blazer strong suit as well. Its eager Vortec 4300 V6 engine boasts 190 horsepower, and is one of the most advanced engines in its class.

COMPETITORS

- Dodge Durango
- Ford Explorer
- Jeep Grand Cherokee
- Toyota 4-Runner

DEMOGRAPHICS

- Typical buyers are in their mid-30s to late 40s
- Median income of \$60,000+
- Equally divided between male and female

Sales for the 1997 model year were 230,219 units.

NEW FOR 1999

MODEL/TRIM PACKAGES

 Sporty and rugged TrailBlazer (page 3).

SAFETY / SECURITY

- Flash-to-pass (page 4).
- Content theft alarm (page 4).
- Liftglass-ajar warning (page 4).

INTERIOR

 Optional Bose premium sound systems (page 5).

- Optional multiple CD changer (page 6).
- Optional steering wheelmounted radio controls (page 6)
- Driver memory seat-adjuster* (page 7).
- Power front-passenger seat (page 7).

*Not available at start of production.

EXTERIOR

- Three new colors (page. 8)
- Larger outside mirrors (page 7).

TRANSMISSIONS

 Automatic transmission enhancements (page 9).

FOUR-WHEEL-DRIVE SYSTEM

• Autotrac transfer case (page 10).



MODEL/TRIM PACKAGES

2WD MODELS

- 2-Door Blazer base-level, LS
- 4-Door Blazer base-level, LS, LT, TrailBlazer.

4x4 MODELS

- 2-Door Blazer -- base-level, LS,
- 4-Door Blazer base-level, LS, LT, TrailBlazer.

BLAZER (WITH STANDARD TRIM)

Landard 'satures include:

`<u>:er:0</u>:

- Next Generation driver and right front-passenger air bags*
- Custom Cloth interior
- AM/FM stereo with seek-scan and digital clock
- 60/40 split bench front seat (4-Door)
- Front high-back reclining bucket seats (2-Door)
- Rear 50/50 split-bench (2-Door)
- Rear 60/40 split-bench (4-Door)
- Air conditioning
- Passlock® theft-deterrent system
- Convenience console with cup holder
- Carpeted front/rear floor mats
- Liftglass-ajar warning
- Delayed interior lighting
- Side-window defoggers and rear-seat air ducts
- Scotchgard™ protection
- Rear-seat child safety belt comfort guides
- Two rear-seat-area stowage boxes (2-Door only).

Exterior

- Rear liftglass/dropgate
- Deep-tinted glass
- Daytime Running Lamps with Automatic Exterior Lamp Control.

F<u>unctions</u>:

- Vortec 4300 V6 engine with 160 horsepower
- Electronically controlled 4-speed automatic overdrive transmission (4T60-E)
- Power front disc/rear drum brakes
- Power rack-and-pinion steering
- 4-wheel independent suspension
- Battery-rundown protection
- 100,000-mile platinum-tip spark plugs!
- 150,000-mile extended-life engine coolant
- 4-wheel antilock brake system (ABS)
- Insta-Trac transfer case with electric shift control (standard on 4x4 models)
- Autotrac active transfer case with control (on 4x4 models).
- *Always use safety belts and proper child restraints, even with Next Generation air bags. See owner's manual for more safety information. †Parking brake must be disengaged for the system to activate.

BLAZER LS TRIM

LS trim, available on all models, offers the same features as standard Blazer base-level models, plus the following:

nterior

- Convenience group (includes power door locks and windows and electric remote heated exterior mirrors with dual folding feature)
- Convenience group (includes electronic speed control and tilt steering)
- Tachometer
- Deep-tinted glass
- Dual front-seat reading lamps
- Lighted visor mirrors
- Cargo net
- Two auxiliary power outlets
- Leather-wrapped steering wheel
- Uplevel interior door trim
- Electronically controlled AM/FM stereo with cassette player, 6 premium speakers and automatic tone control
- Overhead Console (includes compass, outside temperature display and dual front-sept reading lamps).



- Touring Suspension (2-Door)
- Premium Suspension (4-Door)
- Liftgate with integral liftglass.

BLAZER LT TRIM

LT (available on Blazer 4-Door models) adds:



8-way power driver and front-passenger seat adjuster



Driver two-position memory seat-adjuster (interim availability)

- Custom Leather seating surfaces
- Remote Keyless Entry
- Electronically controlled AM/FM stereo with cassette player, six premium speakers and automatic tone control
- 3-channel programmable HomeLink transmitter
- Electrochromic inside self-dimming rearview mirror.

Exterior

- Body-color grille and body striping
- Foglamps
- Electrochromic self-dimming LH outside mirror with dual breakaway feature.



TRAILBLAZER PACKAGE

The new TrailBlazer Trim Package is available on Blazer 4-Door models. It will be its own specific model.

In addition to LT trim, TrailBlazer adds:

nierior

- Specific Two-Tone Custom Leather seating surfaces
- Specific Two-Tone front and rear door trim panels
- Specific leather-wrapped steering wheel and floor-mounted automatic transmission shift knob
- Premium TrailBlazer floor mats.



- Monochromatic exterior paint scheme with gold accents
- Unique aluminum wheels.

<u>-_112_3</u>,

- Z85 Touring Suspension
- P235/70R15 all-season blackwall tires (2WD)
- P235/75R15 on- /off-road white outline-lettered tires (4x4).

Chevrolet approaches the sport utility market the way a customer would. Instead of viewing the vehicles by their traditional EPA classifications, there's a "family strategy" that segments the full lineup by individual customer need. And, Chevrolet offers the widest sport utility lineup in the industry. Here is how the Chevrolet sport utility family aligns with this strategy:

TRACKER 2-DOOR — An all-new entry-level sport utility with the rugged, go-anywhere ability of more expensive vehicles; appeals to adventurous "pioneers."

TRAC 13R 1-DOOR — For buyers who need additional cargo space; appeals to buyers who need the practicality of a sport utility, but in a smaller size.

PLAZER 2-DOOR — A roomy vehicle that offers a sporty styling flair that appeals to younger buyers.

BLAZER 4-DOOR — A roomy, five- or six-passenger vehicle with responsive Vortec engine power for buyers who want the convenience and added utility of four doors.

TAHOE 2-DOOR — One of the few full-size sport utilities on the market to offer a 2-Door model.

FAHOE 1-DOCE — A full-size sport utility which doesn't sacrifice garageability for huge cargo capacity.

วบสิบริธัลิพ — Simply the king of SUVs, with available room for up to nine passengers and heavy-duty towing capacity.





SAFETY AND SECURITY

With a long history of setting automotive safety milestones, GM is a world leader in automotive safety research, development and testing. The 1999 Blazer exemplifies that dedication, providing an outstanding list of safety and security features. And, with comprehensive systems emphasizing crash avoidance and occupant protection, Blazer owners not only get a versatile sport utility, but additional peace of mind, as well.

CRASH AVOIDANCE FEATURES

<u>andard (eatures)</u>

- •+LASH-TO-PASS allows driver to flash high-beam headlamps as a passing signal to vehicle in front.
- DAYTIME RUNNING LAMPS (DRL) turn on automatically* when the ignition is on to increase Blazer's visibility to other drivers. With DRL, the lamps run at a lower intensity than regular headlamps to reduce glare to oncoming drivers. The DRL system is overridden when the vehicle's headlamps are engaged.
- * UTCMATIC EXTERIOR LAMP CONTROL turns headlamps and other exterior lamps to full intensity when light conditions dictate.
- 4-4 FEEL DISC BRAKES provide impressive braking, even in wet weather.
- 4-5 HEEL ANTILOCK BRAKE SYSTEM (ABS) reduces wheel lockup while braking hard on most slippery surfaces.
- BRAKE TRANSMISSION SHIFT INTERLOCK, standard on all Blazer models equipped with an automatic transmission, requires the driver to depress the brake pedal to shift out of Park.
- STARTER SAFETY SWITCH, standard on 2-Door models equipped with a manual transmission, requires the driver to depress the clutch pedal to start the vehicle.
- DRIVER SECURITY is a Blazer strong suit, thanks to features like the available Autotrac 4-wheel-drive system, flash-to-pass, Next Generation driver and right front-passenger air bags and more.

STANDARD OCCUPANT PROTECTION **FEATURES**

- MEXT GENERATION DRIVER AND RIGHT FRONT-PASSENGER AIR BAGS" are designed to supplement the safety belt system by helping to restrain front-seat occupants in the event of a moderate to severe frontal impact.
- SIDE DOOR BEAMS designed to help prevent intrusion into the passenger compartment during shallow-angle side impacts.
- CHILD SECURITY PEAR-DOOR LOCKS, when engaged, prevent the rear doors of 4-Door Blazer models from being opened from the inside.
- SAFETY BELT CHILD COMFORT GUIDES adjust the angle of rear shoulder safety belt crossover to make wearing safety belts more comfortable for children and small occupants riding in the backseat.
- THREE-POINT SAFETY BELT SYSTEM helps restrain outboard passengers to reduce the risk of injury by distributing forces during collisions
- FRONT AND REAR CRUSH ZONES are gned to deform in a controlled manner in a collision to help absorb impact energy and reduce the risk of intrusion into the passenger compartment.
- . ENERGY-ABSORBING STEERING DOLUMN " D collision impact, reducing the risk of injury to the driver's body.

SECURITY FEATURES



LIFTGLASS AJAR WARNING provides a telltale warning if liftglass is not secured.



NEW CONTENT THEFT ALARM (on vehicles with Remote Keyless Entry) triggers horn and headlamps if unauthorized entry is attempted at any passenger door. Lockout provision prevents doors from locking if keys are inadvertently left in the ignition.

. STANDARD PASSLOCK . THEFT-DETERRENT SYSTEM. If an attempt is made to start the vehicle without the proper key, the ignition system is automatically disabled.

^{*}Parking brake must be disengaged for system to operate.

^{*}Always use safety belts and proper child restraints, even with Next Generation air bags. See owner's manual for more safety information.



- REMOTE KEYLESS ENTRY (included with LT models, optional with LS) transmits a uniquely coded signal to activate power lock/unlock functions, as well as illuminated entry.
- HOMELINK PROGRAMMABLE TRANSMITTER (optional on LS and standard on LT trim levels and included with optional deluxe overhead console) allows programming of up to 3 variants — like garage door, outdoor lighting and security gate.

NTERIOR FEATURES

COMFORT/CONVENIENCE FEATURES

tangarg:

- RETAINED ACCESSORY POWER allows the radio, power windows, and other power features to remain operable until a door is opened or for up to 20 minutes after the ignition has been turned off.
- ADJUSTABLE SAFETY BELT GUIDE LOOPS allow the front shoulder safety belts to be adjusted up and down to fit occupants more comfortably.
- SCOTCHGARD™ PROTECTION helps protect cloth seating surfaces and door panel trim from stains and makes cleanups easy.
- □ □□TTERY=RUNDOWN PROTECTION automatically turns off any light left on after 20 minutes with the ignition off.
- DELAYED INTERIOR LIGHTING automatically keeps dome lamp on for fifteen seconds after front doors are closed or until the vehicle is started.
- FOUR STANDARD REAR CARGO TIE-DOWNS secure cargo.
- AIR CONDITIONING, standard on Base-level and LS, helps keep interior cool and comfortable.

D<u>otiona</u>ji

- TILT-WHEEL STEERING COLUMN, tailors the wheel to the most comfortable, individualized steering position.
- ELECTRONIC SPEED CONTROL helps ease driver work load.



<u>۾ ۾ ٿ</u>

- CUSTOM OVERHEAD CONSOLE (standard with front high-back bucket seats), features map reading lights, garage door opener storage compartment, eyeglass storage, dome lamp, electronic compass and outside temperature readout.
- POWER WINDOWS AND LOCKS adds extra convenience for driver and passengers.
- POWER REAR WINDOW RELEASE allows driver to unlock rear window from inside the vehicle

JI (4-Doorland Indas:

- ELECTRONIC CLIMATE CONTROL automatically adjusts fans speed and operating mode to maintain constant temperature.
- DELUXE OYERHEAD CONSOLE, features map reading lights, Homelink transmitter, electronic compass and outside temperature readout.

SOUND SYSTEMS

Blazer sound systems enter a new level of sound reproduction for 1999 with the introduction of two Bose "concert level" sound systems. Featuring six speakers and famous Bose sound technology, these new systems mean that now there is a sound system to suit virtually every Blazer owner's taste. New, too, is a multiple CD changer which is available with uplevel and premium sound systems.



Steering wheel-mounted radio controls also join the Blazer sound system family for 1999.

Standard:

• ELECTRONICALLY TUNED AIM FM STEREO with seekscan, digital clock and four premium speakers.

Options...

. ELECTRONICALLY TUNED AM FM STEREO WITH cassette player, seek-scan, digital clock and four premium speakers.

u<u>Slang LT alg</u>gr

. ELECTRONICALLY TUNED AM EM STEREO WITH CASSETTE PLAYER. TheftLock security, Search and Repeat, seek-scan, graphic equalizer, digital clock, automatic tone control, speed-compensated volume and six premium speakers.





Detenation (Stand LT

- . ELECTRONICALLY TUNED AM FM STEREO WITH COMPACTIDISC PLAYER, TheftLock security, Search and Repeat, seek-scan, graphic equalizer, digital clock, automatic tone control, speed-compensated volume and six premium speakers. CD random select and CD-in-play/radio switching.
- . ELECTRONICALLY TUNED AM FM STEREO WITH COM-PACT DISC PLAYER, REMOTE FLOOR CONSOLE-"OUNTED CASSETTE PLAYER. TheftLock security, speed-compensated volume, automatic tone control, CD random select and CD-in play/radio switching (requires bucket seats and automatic transmission).



SOSE PREMIUM SOUND SYSTEM AM FM STEREO WITH CASSETTE PLAYER features Bose amplifiers, equalization networks and six speakers.



BOSE PREMIUM SOUND SYSTEM AM FM STEREO WITH CD PLAYER, features Bose amplifiers, equalization networks and six speakers.



MULTIPLE-DISC CD CHANGER in console, available with uplevel and premium sound systems featuring magazine-style storage for up to six discs, multi-disc random play; seek to next or previous track and advance to next higher disc.


SEATS

Blazer seating is enhanced for 1999 with the addition of a memory driver seat adjuster (interim availability), standard on LT, and an available power passenger seat. Blazer seat designs provide firm torso support while "controlled contour" seatback cushions and lumbar support enhance comfort. In addition, all front seating features a full-suspension design with comfortable, supportive foam cushioning that helps absorb road shocks before they reach the occupant. Doublestitched French seams increase the strength and durability of the seat trim. The new TrailBlazer model features Two-Tone Beige leather seating surfaces, underscoring this new vehicle's "outdoors" theme.



-Door Base

• 60/40 split-bench seat with recliners and fold-down armrests with storage compartment. Also available on 4-Door LS models (not available on 2-Door).



2-Door and 4-Door_LS

 Custom Cloth reclining high-back bucket seats, manual adjustable lumbar supports. Easy-entry passenger side (2-Door only).





<u>--Daar iJ</u>

 Custom Leather reclining high-back bucket seats with 8-way power driver and front-passenger seats with power lumbar adjustment and memory driver seat adjuster (interim availability) — standard on LT.



 Premium Cloth reclining high-back bucket seats. with 8-way power driver and front-passenger seats with power lumbar adjustment and memory driver seat adjuster (interim availability) — optional on LT.



SIGHT-WAY POWER DRIVER- SIND HE POWER PASSENGER-SEAT ADJUSTER, standard on 4-Door LT models, feature electric multi-function control with power lumbar supports and four-way manual adjustable head restraints.



DRIVER MEMORY SEAT ADJUSTER (interim availability — LT models only), allows for two memory setting positions.



SIX-WAY POWER DRIVER AND NEW POWER FEATURE ON FRONT-PASSENGER SEATS available on Blazer LS models (power front-passenger seats are available on 4-Door models only).

• 50 30 SPLIT-BENCH REAR SEAT with independently folding backrests and self-stowing outboard head restraints are standard on all 2-Door models.



• 60, 40 SPLIT-BERCH PEAR SEAT with independently folding backrests and self-stowing outboard head restraints are standard on all 4-Door models.

<u>menorica oralluo o thalligine</u>r

- Beige
- Graphite
- Medium Gray.

LXTERIOR / STRUCTURAL FEATURES

The Blazer sporty exterior was designed to please style-conscious buyers. The big news for 1999 is the introduction of the new TrailBlazer with an attentiongetting "outdoors" theme.

EXTERIOR FEATURES



NEW TraitBlazer TraitBlazer is sure to have wide appeal for those who love to explore the great outdoors. Available on 4-Door LT models, TrailBlazer features:

- monochromatic paint scheme
- unique aluminum wheels
- rocker moldings.

kandara



CLARGER DUTTIDE PROF is designed to help increase driver rearward visibility. New bi-folding feature allows folding forward or backward in the event the driver accidently contacts a stationary object.

- UFTGATE WITH INTEGRAL LIFTGUAGS (4-DOOR ONLY) OR A TAILGATE WITH LIFTGLASS (2-DOOR AND 4-DCCR) is offered for convenient rear access.
- SEMI-FLUSH-MOUNTED GLASS helps reduce exterior wind noise.
- TWO-SIDE GALVANIZED STEEL EXTERIOR BODY PANELS (except the roof) provide a corrosionresistant exterior which virtually eliminates corrosion that results from surface scratches and stone chips.
- (RIPLE-SEALS on doors help keep dust, moisture) and wind noise outside.





- SOLAR-PAY TREATMENT on all Blazer glass surfaces keeps the interior temperature of the vehicle significantly lower than vehicles with regular tinted glass.
- SHING-OUT REAR-QUARTER HINDOWS (standard) on 2-Door models) help increase ventilation to rear-seat passengers.

Optional:

- ELECTRIC SUNROOF with tilt-and-slide design that features a wind deflector, sunshade and expressopen control is available on LS and LT models.
- SIVING-AWAY EXTERIOR SPARE TIRE MOUNT, optional on 2-Door 4x4 models, provides unobstructed rear cargo-carrying capability.
- POOF-MOUNTED LUGGAGE RACK, standard on LS and LT models, available on base-level models, has adjustable cross bars that can be repositioned without tools.

STRUCTURAL FEATURES

Engineers designed the Blazer body with the goal of providing a solid, quiet ride, free from engine noise, road noise and vibration.

Blazer uses a ladder-type frame with boxed rails and steel crossmembers for chassis strength. The boxed front section adds structural support for the engine and front suspension.

EXTERIOR PAINT/COLORS

Standard basecoat/clearcoat paint on Blazer resists fading and provides a high gloss shine for longlasting exterior beauty.



NEW Faint Cators For 32

- Sunset Gold Metallic
- Meadow Green Metallic
- Victory Red.


Other Calars:

- Medium Beige Mystique Metallic
- Onyx Black
- Summit White
- Dark Cherry Red Metallic
- Light Pewter Metallic
- Indigo Blue Metallic
- Dark Copper Metallic.

ESIGN AND AMUFACTURING

The Blazer design and engineering process began with extensive customer-driven research into the needs and wants of current and plotential sport utility owners. Chevrolet engineers incorporated many design aspects taken from these studies into the overall structure of Blazer. Blazer is manufactured at General Motors assembly plants in Linden, N.J. and Moraine, Ohio.

NGINES



VORTEC 4300 V6 ENGINE (L35)

A Vortec 4300 V6 engine with Sequential Fuel Injection (SFI) is standard on Blazel

Power ratings for the 4300 Valengine.

- 190 HORSEPOWER at 4400 rpm
- 250 LB.-FT. OF TORQUE at 2800 rpm.

4300 technical features:

• SEQUENTIAL FUEL INJECTION, standard on all 1999 Blazer models, optimizes fuel edonomy, power output and the ability to meet today's stringent emissions control requirements.



in and the state of the state o

- High-precision fuel control uses one injector and nozzle per cylinder for optimum cylinder-to-cylinder fuel distribution.
- Each injector is fired sequentially and timed to the intake cycle for accuracy and metering control.
 (With non-SFI engines, fuel is injected once per engine revolution through all injectors at the same time. With SFI, timing is much more precise, thus making possible performance improvements across the board.)
- A mass airflow meter constantly measures the engine's air requirements under varying conditions, such as changes in load, altitude and temperature. In an SFI system, the mass airflow meter is essential for accurate fuel delivery.
- The injector nozzle's design and optimum location produce an spray pattern that contributes to the engine's smooth idle and outstanding fuel-efficiency.

र्व <u>यहार प्रस्तुर १६,३७१५९३ - २७७३ natuqe</u>.


- PLITTINGMARP SPARK PLUGS help Vortec engines travel up to 100,000 miles* before their first scheduled tune-up.
- 1 3 5 no need to check ever.
- # TEXTED-LIFE INGISHED DOCUMER is good for up to 5 years or 150,000 miles,* whichever comes first.
- go for 50,000 miles* before its first scheduled transmission fluid change.
- STREETHE ACCESSORY DRIVE SELT helps keep replacement costs lower compared to traditional V-belt designs.



TRANSMESICHS

5-SPEED MANUAL TRANSMISSION

A 5-speed manual transmission is available on 2-Door Blazer models only. The 5-speed's short-throw shifter is designed for a crisp feel through all gears. The first gear ratio is 3.49:1, providing responsive acceleration. A fifth gear overdrive (0.78:1) reduces engine rpm at cruising speed for increased fuel economy and optimum engine life.



4L60-E 4-SPEED ELECTRONIC AUTOMATIC TRANSMISSION

GM's 4L60-E 4-speed automatic overdrive transmission is standard equipment on all Blazer models. The 4L60-E's "intelligent" electronic controls allow the transmission to match the engine's performance, delivering outstanding fuel-efficiency.



"AMAC PUMP COVER SERLS provide for better sealing.



DEUTON PLATE ... ATERIAL is designed to improve durability and performance.

- w DERANGE OF GEAR RATIOS in the 4L60-E
 enhances both performance and fuel economy.
 The 3.06:1 first-gear ratio provides high torque
 multiplication for initial acceleration. The overdrive
 0.70:1 fourth gear lowers engine rpm at highway
 speeds, providing enhanced fuel economy and
 minimizing wear.
- POWERTRAIN CONTROL HODULE (PCM) in the 4L60-E provides precision and flexibility. It measures key vehicle input, including throttle position, vehicle

^{*}Maintenance needs vary with different uses and driving conditions. See owner's manual for more information.





speed, gear range, temperature and engine load. Four solenoids connected to the PCM control shift points and help promote shift smoothness.

- VIRTUALLY SEAMLESS OPERATION is made possible, since the PCM acts as an interface between the engine and transmission.
- SHIFT-TIMING is controlled electronically by signals sent to the valve body's shift solenoids, which activate the shift valves and execute the gear changes.
- BRAKE TRANSMISSION SHIFT INTERLOCK is standard.
 The interlock requires the driver to apply the brake pedal to shift out of Park.
- SECOND-GEAR-START FEATURE provides an extra measure of control in hazardous driving conditions.
 The driver can reduce torque to the drive wheels by moving the gear selector to the Drive 2 position, thereby increasing control during initial acceleration on slippery surfaces.
- AUTOMATIC TRANSMISSION FLUID in the 4L60-E has a fluid change interval of 50,000 miles* under normal operating conditions.

*Maintenance needs vary with different uses and driving conditions. See owner's manual for more information.

FOUR-WHEEL DRIVE SYSTEM

INSTA-TRAC SYSTEM

 "CN THE FLY" SHIFTING, from 2WD to 4WD Hi and back at any speed is possible with the Insta-Trac system. Standard on 4x4 models, Insta-Trac makes it easy to shift into and out of four-wheel-drive without leaving the cab. The system also includes a 4WD low gear for more demanding 4WD maneuvers such as climbing steep grades or driving through deep snow or mud (vehicle must be stopped to shift into 4-LO).

AUTOTRAC PUSH-BUITON ACTIVE TRANSFER CASE

 OPTIONAL AUTOTRAC SYSTEM, selected with the Auto 4WD button, is capable of automatically engaging four-wheel drive for maximum traction.

This system is not all-wheel drive, but more accurately termed a standby four-wheel-drive system. Autotrac provides 100 percent rear-wheel drive until road conditions warrant a change. When extra traction is needed, an electronic control module activates an electronic motor to transfer the torque between the front and rear wheels - all within a time frame that can be measured in fractions of a second. Once the speeds of the front and rear prop shafts are equalized (traction is regained), the transfer case returns to its standby mode until another speed differential occurs. If multiple, large slip events are detected for a sustained time, the system locks into the 4HI (four-wheel-drive high) mode to protect the system's electric actuator motor. After a time, the system returns to the automatic 4WD standby mode. Autotrac also features a transfer case neutral position for easy towing behind a recreational vehicle.

SUSPENSION

FRONT

- INDEPENDENT SHORT LONG ART (SLA) front suspension with stabilizer bar equips the front of every Blazer model. SLA Suspension helps the front wheels "step" over bumps independently for a stable ride and enhanced control, while keeping the tires fully in contact with the road for less tire wear and better traction.
- TWO-WHEEL-DRIVE MODELS have computerselected, friction-free coil springs for squeakfree operation.
- FOUR-WHEEL-DRIVE MODELS are equipped with computer-selected torsion bars for optimum ride and handling. The front differential is mounted to the frame with rubber bushings to isolate road bumps and jolts. The independent front suspension minimizes the protrusion of the transmission, transfer case and driveshafts below the body for additional protection when traveling over uneven terrain.



REAR

• L. EPEAR ANDERIAS TERMOS comprise the rear suspension. The longer set of leaves provides a smooth ride when the vehicle is unloaded or lightly loaded. As additional passengers and cargo are added, the longer leaves flatten out, and shorter, stiffer leaves deliver additional support without sacrificing a comfortable ride.

DRIVER CONTROL SYSTEM

- All Blazer models feature the Driver Control System. Its features are designed to provide a precise integration of suspension, steering and chassis components for enhanced driving control in virtually any situation. Components include:
 - A rock-solid structure with a heavy steel ladder-type frame, boxed to the rear axle for torsional rigidity
- Variable-ratio power steering with a tuned spool valve that provides tight control for highway/road driving and easy steering in tight parking lot situations
- Tuned tires are designed to handle dry pavement or wet and snowy conditions while delivering a quiet ride
- Large diameter drop-link front and rear stabilizer bars help control body lean when cornering
- Urethane jounce bumpers are oversized to help absorb impact as the auxiliary rear springs engage. This also helps reduce "mule-like" kickback some other truck suspensions deliver when they hit a bump unloaded.

SUSPENSION CHOICES

Blazer offers one of the widest suspension choices on the market, providing distinct choices to meet the driving requirements and demands of any driving situation, from highway driving to serious off-roading. These packages coordinate components to a specific driving need, including springs, shock absorbers, stabilizer bars and tires. There are three suspension packages for 4-Door models and four suspension packages for 2-Door models.



- (7.1 (standard on 2-Door) and [7.1 (standard on 4-Door)] (CTH PIDE 303PENSION are ideal for everyday city and highway driving and light-duty trailering. They provide a smooth soft ride and excellent handling.
- Z25 TOURING AIDE SUSPENSION, available on 2- and 4-Door models, utilizes premium Bilstein or de Carbon monotube high pressure gas shock absorbers and firm spring rates for a taut, well controlled ride.
- ZW7 PREMIUM RIDE SUSPENSION, available on 4-Door models, utilizes premium gas charged shock absorbers for an exceptionally smooth ride. Ideal for heavy-duty trailering.
- 2m5 4X4 OFF-FOAD SUSPENSION, available on 2-Door 4x4 models, utilizes extra-large 46mm Bilstein high pressure gas-charged shock absorbers which provide exceptional control in off-road driving situations.
- ZR2 WIDE-STANCE SPORT PERFORMANCE PACKAGE, available on the 2-Door Blazer LS 4x4 model, accommodates serious off-road driving enthusiasts. It utilizes a unique chassis with a 4-inchwider tread, reinforced frame and the ZR2 Firm Ride Suspension which includes:
 - 46mm Bilstein pressurized shocks
 - 3.9-inch-wider tread in front and rear
 - 31" x 10.5" R-15 on- /off-road tires
- specific strengthened front differential gears and drive axles
- specific rear axle with an 8.5" ring gear
- larger rear wheel bearings
- longer, larger diameter axle shafts
- a specific rear suspension with revised rear multi-leaf springs
- rear axle track bar.

STEERNO

Blazer features a variable-ratio (16:1 to 13:1) steering gear with a specially tuned spool valve. This gear provides quick, responsive steering with reduced turns lock-to-lock, making tight driving situations and parking easier.





BRAKES

- 12.2 CISC SRAKES are standard on all Blazer models for impressive braking action, even under wet conditions. This system dissipates heat more effectively than drum brakes, helping to reduce brake fade. Benefits include impressive brake pedal feel, pedal force, response time, high altitude performance and brake-wear life (as much as double). The brake system is split diagonally into two separate circuits so that one circuit continues to assist in braking even if the other circuit fails.
- AUDIBLE DISC BRAKE PAD---EAR JERSORS alert the driver when brake pad maintenance is needed.
- d-WHEEL ANTILOOK BRAKE SYSTEM is standard.
 Some things to keep in mind about antilock brakes:
- ABS helps maintain steering control during severe braking situations by reducing wheel lockup on most slippery surfaces. All the driver has to do is maintain pressure on the brake pedal and steer the vehicle.
- ABS adjusts brake pressure by modulating the brakes several times per second, a rate even most skilled professional drivers cannot attain physically.
- The system modulates the brake-line pressure at the wheels. Drivers should not "pump" the brakes in emergency braking situations. Rather, they should maintain constant pressure on the brake pedal, allowing the system to work effectively.

WHEELS AND TIRES

WHEELS



 STEEL WHEEL is standard on base-level 2WD models and base-level 4x4 models. Includes black hubcap and bright trim ring (4x4 wheel shown).



ALUMINUM TORBUED 5-SPOKE
 — HEEL with bright machined-face
 and argent-painted accents.
 Included on 2WD models with LS
 or LT trim. Opt onal on base-level
 2WD models. Standard on the
 new TrailBlazer 2WD model
 (gold accents).



 ALUMINUM 5-SFOKE WHEEL is included with LS trim on 4-Door 4x4 models. Optional on baselevel 4-Door 4x4 models.



with bright machined-face and medium gray accents. Included with LS trim on 2-Door 4x4 models. Optional on base-level 2-Door 4x4 models. Standard on the new TrailBlazer 4x4 model (gold accents).



 ALUMINUM DIRECTIONAL WHEEL with bright machined-face and black accents. Included with LT trim on 4-Door 4x4.





- #203 75R-15 all-season steel-belted radial blackwall tires are standard on all Base-level models.
- #205 75R-15 all-season steel-belted highway
 White Outline Lettered radial-ply tires are optional
 with the Smooth Ride Suspension Package.
- P235 70R-15 all-season steel-belted highway radial-ply blackwall tires are standard with the Touring Ride and Premium Ride Suspension Packages.
- #235 70R-15 all-season steet-belted highway radial-ply white outline lettered radial tires are available on Touring (Z85) and Premium Ride Suspension Packages.
- PASS 75R-15 on-/off-road steel-belted radial white outline-lettered tires are standard with ZM6 and optional with Touring Ride (Z85). Standard on TrailBlazer 4x4 models.
- 31 × 10.5" P235 75R15 on-/off-road steel-belted radial blackwall tires are standard on the ZR2 Wide-Stance Sport Performance Suspension Package only.



HISTORY

LEA LODET LEYK,

- 1083 Introduced as a new model featuring the Insta-Trac 4x4 system.
- 1986 Electronic Fuel Injection on optional 2.8 Liter V6.
- 1988 Optional Vortec 4.3 Liter V6 engine with Electronic Fuel Injection, serpentine-drive belt.
- 1989 Rear-wheel antilock brakes and electronic speedometer; transfer case.
- 1990 4.3 Liter V6 engine with Electronic Fuel Injection is standard; new standard 5-speed manual transmission with overdrive; significant increase in standard equipment; new Gross Vehicle Weight Rating system.
- introduction of 4-Door model in 2WD or 4x4 with 4-wheel antilock brake system.
- 992 4-wheel antilock brake system standard for all models; optional new electronic shift transfer case for 4x4 models; self-aligning steering wheel.
- 1993 Enhanced 4.3 Liter V6 with Central-Port Fuel Injection and 4L60-E 4-speed automatic electronic transmission introduced.
- All-new redesigned model with 4-wheel ABS, driver air bag; five chassis packages introduced.
- Improved Vortec 4300 V6 engine introduced.
- New liftgate with integral liftglass; sunroof option, ZR2 Wide-Stance Sport Performance Package introduced.
- Lamps with Automatic Exterior Lamp Control, 4-wheel disc brakes, right front-passenger Next Generation air bag, Passlock® theft deterrent and battery-rundown protection introduced.





CHEVROLET NTERNATIONAL

The Blazer is sold in other countries besides the U.S. In many cases, changes are made in the vehicle's specifications to meet the unique demands of those markets and/or comply with local regulations.

Additionally, these products sometimes fill a very different role in non-U.S. markets. If you need to know what the differences are, in specifications or marketing strategies, in any given country, please look in the Chevrolet International section of this publication to identify the right GM person to contact for that kind of information. Chevrolet Communications (U.S.) does not have those details.

AFFINITY RELATIONSHIPS

Because Chevrolet offers the most comprehensive lineup of cars and trucks of any automotive manufacturer, it goes without saying that there is a product for virtually everyone, whatever their needs. From the bass fisherman who needs a reliable truck to tow his fishing boat, to the soccer mom who needs a dependable van to get the team to the field, Chevrolet can offer a vehicle to fit anyone's lifestyle.

With this in mind, Chevrolet created what has come to be known as "Affinity Marketing." Through it, Chevrolet has developed relationships with over eighty lifestyle organizations, sporting groups and spokespeople that represent the image of Chevrolet cars, trucks and the people who drive them. These relationships help Chevrolet market its products and services while offering marketing support to groups like the United States Figure Skating Association and Ducks Unlimited. Affinity Marketing also builds relationships with individuals. These people reflect the Chevrolet vision of excellence, like 1998 Olympic Gold Medalist Tara Lipinski and country music star George Strait.

Blazer has affinity relationships with:

- Bass Pro Shops
- Big Cedar Lodge
- Deer Valley Resort
- East Coast Fisherman
- Mad River Canoe
- Team Chevy ZR2 Trebron
- U.S.A. Cycling (NORBA National Off Road Bicycle Association)
- U.S. Ski Team
- Vail Associates.

For more information, call 1-800-CHEVY-MI.



GENUINE Customer Care

Chevrolet owners are covered by Genuine Customer Care, a comprehensive owner protection plan that includes the following:

NEW VEHICLE LIMITED WARRANTY

This warranty is for GM vehicles in the United States. Owners should see their Chevrolet dealer for complete terms and conditions of this New Vehicle Limited Warranty. Items covered for 3 years or 36,000 miles* for manufacturer's defects include:

- The complete vehicle
- Tires
- Towing to the nearest Chevrolet dealership
- Sheet-metal coverage:
 - -- Corrosion coverage
 - Rust-through coverage †
- Repairs made to correct any vehicle defect
- No charge for most warranty repairs.

*Whichever comes first. †6 years or 100,000 miles, whichever comes first.

COURTESY TRANSPORTATION

Retail customers who purchase or lease a 1999 Chevrolet Blazer are eligible for Courtesy Transportation when their vehicles are left at a participating dealership for repairs covered under the 3-year/36,000-mile* New Vehicle Limited Warranty. Courtesy Transportation, at participating dealerships only, *may* include shuttle service, expense reimbursement or, if the repairs require leaving the vehicle overnight, alternate transportation. Actual services may vary at the election of the participating dealer. Owners should see their dealer for details.



ROADSIDE ASSISTANCE*

Roadside Assistance service is provided through a toll-free 800 number, 24 hours a day, 365 days a year. Roadside Assistance advisors can assist with minor mechanical concerns over the phone or coordinate a variety of services through professional service providers.

Basic Dare provides:

- Free towing for warranty repairs (to closest dealer)
- · Over-the-phone basic technical advice
- Available dealer services at reasonable costs (i.e., wrecker services, locksmith/key service, glass repair, etc.).

Roadside Basic Care covers you as long as the owner owns their Blazer.

Courtest Care provides:

- Free towing (to closest dealer)
- Free locksmith/key service (when keys are lost on the road or locked inside)
- Free flat tire service, jump start and fuel delivery.

Roadside Courtesy Care is available for a period of 3 years or 36,000 miles* (whichever comes first).

*Roadside Assistance membership is free. Some services may incur costs. Counesy Care is available to retail, retail lease and corporate lease customers operating 1994 and newer Chevrolet vehicles for a period of 3 years/36,000 miles, "whichever comes first. All Courtesy Care services and associated costs must be prearranged by Chevrolet Roadside Assistance or dealer service management and must be driver-initiated. Basic Care and Courtesy Care are not part of, or included in, the coverage provided by the New Vehicle Limited Warranty. Chevrolet reserves the right to modify or discontinue Basic Care and Courtesy Care at any time. Owners should see their dealer for complete details of the Chevrolet Roadside Assistance Program.

An important word about this document: We have tried to make this document as comprehensive and factual as possible. We reserve the right, however, to make changes at any time, without notice, in colors, materials, equipment, specifications, models and availability. Some information may have been updated since the time of printing in June, 1998.

A note about air bags: Always use safety belts, even with Next Generation air bags. See owner's manual for more safety information.

Some artwork contained within this text is for representation purposes only.



1999 BLAZER FEATURE AVAILABILITY



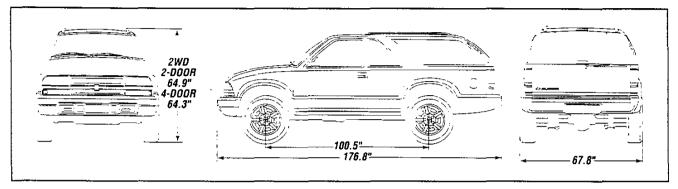
	Standard 2-Door/ 4-Door	L\$ 2-Door	LS 4-Door	LT 4-Door	ZR2 2-Door	TrailBlazer 4-Door
INTERIOR						
Air Bag - Next Generation Driver and Right-Front Passenge		\$	S	S	S	\$
Air Conditioning – With CFC-Free Refrigerant	S	S	S	NA"	3	NA
Air Conditioning – With Electronic Climate Control	NA	NA	NA	S	NA	\$
Convenience Group - Tilt Wheel™ & Speed Control	0,	S	3	S	\$	\$
- Power Windows, Locks and Mirrors	0	<u> </u>	<u> </u>	\$	S	S
Door Trim - w/LH and RH Molded Map Pockets	S	S	\$\$	S S	\$ \$	<u> </u>
Heating Ducts - Rear Seat Gauges - Fuel Level, Odometer, Oil, Coolant, Odometer, \	S Olts \$	<u> </u>	\$	<u> </u>	\$	\$ \$
Lights, Interior - Delayea entry	\$	<u>\$</u>	\$	S	<u> </u>	<u> </u>
Scotchgard Protection	<u>\$</u>	<u>\$</u>	<u>š</u>	- S	\$	\$
Seating – Five or Six Passenger (varies by model)	<u> </u>	<u> </u>	· · · š · · · ·	<u> </u>	š	
Seats - 60/40 Split Bench w/Storage Armrest (4-Door)	<u>\$</u>	NA NA	ŏ	NA NA	ŇĂ	NA NA
- Buckets w/Manual Lumbar	<u> </u>	S	<u>s</u>	NA NA		NA NA
- Buckets w/8-Way Power and Driver Memory (4-Doo		NA NA	NA	S	NA NA	<u> </u>
Steering Wheel - Four-Spoke	\$	S;	S ¹	S ²	S:	<u>S</u> 1
Stereo – ETR AM/FM With Digital Clock	s	NA	NA	NA	NA	NA
- ETR AM/FM With Cassette And Digital Clock	0.	NA	NA	NA	NA	NA
- ETR AM/FM With Cassette w/ATC, TheftLock,						
 Speed Compensated Volume and Digital Clock 	NA NA	\$	\$	S	\$	S
- ETR AM/FM With Compact Disc Player	NA NA	0	0	0	0	0
 Bose Six Speaker Sound System w/Cassette or CD 		0	0	0	0	0
Turn Signal-On Reminder Chime	S	S	S	Ş	S	S
Stowage Box - Instrument Panel & Rear Seat Area (2-Door)		S	NA .	NA	S	NA
Warning Tone - Headlamps-On	S	S	S	S	\$	S
Wipers - Intermittent Variable	S	S	S	S	S	S
EXTERIOR		_				
Daytime Running Lamps with Automatic Exterior Lamp Con	trol S	S	S	S	S	S
Mirrors – Below Eyeline Foldaway, Black	S	NA	NA	NA	NA	NA
- Below Eyeline Power Heated						
(Self-Dimming LH on LT)	NA NA	S	<u> </u>	S	S	S
Tires - P205/70R-15 (Smooth Ride Suspension)	S	0	0	0	NA	NA
- P235/70R-15 (Touring Ride — 2-Door or 4-Door;	_	•	•	^		0 (0)1(D)
Premium Ride — 4-Door)	0	<u> </u>	S	S	NA	S (2WD)
- P235/75R-15 White Outline Lettered						
(Touring Ride — 2-Door or 4-Door; Off-Road — 4-Door)	O;	O:	O ³	O ₃	NA	C (4×4)
- 31" x 10.5" P235/75R-15"On- /Off-Road WOL	NA	_{NA}	·NA	NA	S	S (4x4) NA
Wheels - Steel w/Black Hubcap and Bright Trim Ring	· s	NA	NA	NA NA	NA	NA -
- Aluminum Torqued 5-Spoke (2WD)	- ŏ -	<u> </u>	<u>\$</u>	\$		NA NA
- Aluminum Flat 5-Spoke (2-Door 4x4 models)	<u>ŏ</u>	Š	NA NA	NA NA		<u> </u>
- Aluminum 5-Spoke (4-Door 4x4 models)	ŏ	NA	S	NA	NA.	NA
- Aluminum Directional (4x4 models)	NA NA	NA	NA	S	NA NA	NA
FUNCTIONAL						
Brakes - 4-Wheel Antilock	\$	S	S	S	S	S
- Power - Front Disc/Rear Disc			<u> </u>	<u> </u>		 \$
Cargo Capacity - 66.9774.1 cu. ft. (2-Door/4-Door)3		<u>s</u>	š	š		<u>š</u>
Engine - Vortec 4300 V6 SFI	\$	<u>s</u>	<u>\$</u>	S	<u> </u>	<u> </u>
Fuel Capacity - 19 Gallon (2-Door)/18 Gallon (4-Door)	<u> </u>	\$	S	S	S	\$
Remote Keyless Entry w/Content Theft Alarm	NA NA	Ŏ	Ö	Š	ŏ	Š
Suspension - Smooth Ride —2-Door/4-Door	\$	ŏ	 ō	0	NA	NA
						Š
- Touring — 2-Door/4-Door	<u>0</u>	S	0	0	NA	-
- Touring — 2-Door/4-Door - Off-Road — 2-Door		S O	NA NA	NA NA	NA NA	NA NA
- Touring — 2-Door/4-Door	0					
- Touring — 2-Door/4-Door - Off-Road — 2-Door - Wide-Stance Sport Performance - Premium — 4-Door	O O NA NA		NA	NA NA S	NA S NA	NA NA NA
- Touring — 2-Door/4-Door - Off-Road — 2-Door - Wide-Stance Sport Performance	O O NA NA	ONA	NA NA S S	NA NA	NA S	NA NA
- Touring — 2-Door/4-Door - Off-Road — 2-Door - Wide-Stance Sport Performance - Premium — 4-Door	O O NA NA - S	O NA NA	NA NA S	NA NA S	NA S NA	NA NA NA

S — Standard. O — Optional (some options may be available only as part of a Preferred Equipment Group). NA—Not available. 1 Included in Base PEG 1SB. 2 Leather-wrapped. 3 Not available on 2WD models. Requires (RPO P16) Outside Soare Tire Carrier on 2-Door. 4 With bronze accents. 5 Cargo capacity is 30.2 cu. ft. for 2-Door model with rear seat in place and 66.9 cu. ft. with rear seat folded down. Cargo capacity for 4-Door model is 37.3 cu. ft. respectively. 6 When properly equipped.

1999 BLAZER SPECIFICATIONS







MODEL AVAILABILITY

	2-Door and 4-Door models
Passengers	2-Door — 4; 4-Door — 5/6
Class	Compact Sport Utility
Assembly plant	Moraine, Ohio (4-Door models) and Linden, New Jersey (2-Door and 4-Door models)
Primary structure	Welded steel frame
Body material	Hot-dipped steel (two-side galvanized on strategic panels) (excludes roof)

DIMENSIONS & CAPACITIES (inches/millimeters, unless otherwise noted)

	2Wi)	4x4	•
	2-Door	4-Door	2-Door	4-Door
terior Dimensions				
Wheelbase	100.5/2553	107.0/2718	100.5/2553	107.0/2718
Overall length	176.8/4491	183.3/4656	176.8/4491	183.3/4656
Overall height	64.9/1649	64.3/1633	64.5/1639	64.2 /1631
Maximum width	67.8/1722	67.8/1722	67.8*/1722	57.8 /1722
Ground to rear load floor	29.9/760	29.8/760	9.5/749	29.4/747
Ground clearance (front)	8.4/213	8.4/213	8.3/211	3.3/211
Ground clearance (rear)	8.1/206	7.6/193	8.0/203	7.5/191
Est. curb weight (lbs./kg)	3518/1596	3671/1666	3848/1746	4049/1837
Maximum GVWR (lbs./kg)	4450/2019	5000/2268	4850*/2200	5350/2427
Base payload (std.) (lbs./kg)	932/423	1329/603	1002/455	1301/591
Max. trailer capacity (lbs./kg)	5500/2495	5500/2495	5000/2268	5000/2268
terior Dimensions				
Headroom (front)	39.6/1006	39.6/1006	39.6/1006	39.6/1006
Headroom (rear)	38.3/973	38.3/973	38.3/973	38.3/973
Legroom (front)	42.4/1077	42.4/1077	42,4/1077	42.4/1077
Legroom (rear)	35.6/904	36.3/922	35.6/904	36.3/922
Shoulder room (front)	57.7/1466	57.2/1453	57. 7/1466	57.2/1453
Shoulder room (rear)	55.6/1412	57.2/1453	55.6/1412	57.2/1453
Hip room (front)	52.0/1321	53.6/1361	52.0/ <u>1</u> 321	53.6/1361
Hip room (rear)	40.5/1029	51.3/1303	40.5/1029	51.3/1303
Cargo volume (rear seat up)(cu. ft/liters)	30.2/857.5	37,3/1059.1	30.2/857.5	37.3/1059
Cargo volume (folded)(cu. ft./liters)	66.9/1899.5	74.1/2103.9	66.9/1899.5	74.1/2104

^{*71.5} inches (1816mm) for ZR2 model. [†]Ground clearance for ZR2 model is 9.2/8.9 in. (234/226mm) — (front/rear) **5,000 lb. (2268 kg) GVWR available with ZR2:



1999 BLAZER SPECIFICATIONS



STEERING

	All Models				
Туре	Variable, in	tegral power, recircula	ating ball		
Steering ratio	16/13:1				
-	2V	VD	4>	(4	
	2-Door	4-Door	2-Door	4-Door	
Turns, Lock-to-Lock	3.38	3.38	2.97	2.97	<u> </u>
Turning Diameter, Curb-to-Curb (ft./m) Turning	34.8/10.6	36.6/11.2	35.2/10.7	39.5/12.0	

BRAKES

	All Models		
Туре	Four-wheel ABS, power-a U. S. STANDARD	ssist, front disc/rear disc (all models) METRIC	
Front disc size	10.82 x 1.14 in.	275 x 29mm	
Rear disc size	11.6 x .787 in.	295 x 20mm	
Booster diameter	9.4 in.	239mm	
Parking brake	Cable to rear wheels with	n drum/hat design	

ENGINE

	L35			
Туре	Vortec 4300 V6 SFI			
Block material	Cast iron			
Cylinder head material	Cast iron			
Bore & stroke (in./mm)	4.0 x 3.48/101.6 x 88.39			
Displacement (cu. in./cc)	262/4300		_	
Compression ratio	9.2:1			
Induction system	SFI			
Valves/cylinder	2			
Lifters	Hydraulic Roller			
Cam drive	Chain	() () () () () () () () () ()		
Horsepower/kw@rpm (SAE net)	190 @ 4400/142 kw @ 4400			
Torque/nm @ rpm (SAE net)	250 @ 2800/339 nm @ 2800			
Redline (rpm)	5600			 _
Recommended fuel (min.)	87 octane			 _
Fuel tank capacity (gallons/liters)	19 (2-Door)/72 liters	18 (4-Door)/68 liters		

TRANSMISSIONS

	4-speed electronic automatic w/overdrive & torque converter (4L60-E)	5-speed manual w/overdrive (NVG 3500 — 2-Door only)	
1st	3.06	3.49	
2nd	1.63	2.16	
3rd	1.00	1.40	
4th	0.70	1.00	
5th	_	0.78	
Reverse	2.29	3.55	

1999 BLAZER SPECIFICATIONS





SUSPENSION

	All models
Frame	All-welded, ladder-type, channel design and boxed front section
Front	Independent w/computer-selected coil springs (2WD) or torsion bars (4x4)
Rear	Semi-elliptic 2-stage, multi-leaf spring
Shocks (mm)	32 w/standard suspension
Stabilizer bar (front/rear) (mm)	33/23 w/standard suspension
Rear axle	Semi-floating

MILEAGE*

Powertrain	4-speed automa				5-speed manual	i		
	2WD		4x4		2WD		4x4	
Mileage:	MPG	liters/100 km	MPG	liters/100 km	MPG	liters/100 km	MPG	liters/100 km
City	16	14.7	16	14.7	17	13.8	16	14.7
Highway	21	11.2	20	11.8	23	10.2	21	11.2
Combined	18	13.1	17	13.8	20	11.8	18	13.1
	2WD	<u> </u>	4x4		2WD		4x4	
Est. cruising range	mi.	km	mi.	km	mi.	km	mi.	km
City	288	463	288	463	306	492	288	463
Highway	378	608	360	579	414	666	378	608
Combined	324	521	324	521	360	579	324	521

^{*}Based on 1998 EPA figures, 1999 estimates not available at time of publication. Estimated Cruising Range based on 18-gallon fuel capacity.


TRAILERING INFORMATION


	2WD	4x4	
Trailer classification	Medium	Medium	
Gross trailer weight (lbs./kg, up to)	5500/2495	5000/2268	
Max tongue load (lbs./kg)	650/295	600/273	

WHEELS & TIRES

_	2WD and 4x4	
Wheel type	Steel*	
Wheel size (in.)	15 x 7	
Tire type	All-season steel-belted radials	
Tire size	P205/75R-15 blackwall ¹	

[&]quot;15-inch aluminum wheels optional. Tire size availability depends on model and suspension package selected. All specifications are preliminary and subject to change.





Focus

4-Door Blazer 4x4 with LS Decor with Preferred Equipment Group (PEG) 1SC (image above)

Ordering recommendations:

Recommended Blazer content, based on anticipated national sales volume, is listed below to assist your dealership in ordering.

LS Decor and PEG 1SC includes:

- Tilt-Wheel™ Steering Column and Electronic Speed Control
- Aluminum Wheels
- Reclining High-Back Bucket Seats*
- Power Windows, Door Locks and Mirrors
- · Overhead Console
- Tachometer
- Premium Suspension Package (ZW7)†
- P235/70-R15 All-Season Steel-Belted Radial Tires
- ETR AM/FM Stereo with Seek-Scan, Cassette Player,
 Digital Clock and Six Speakers
- Liftglass with Liftgate** and Luggage Carrier
- Heated Electric Remote Outside Mirrors.

*May substitute AM6 60/40 Reclining Split-Bench Seat (deletes overhead console). *May substitute Z85 Touring Suspension. **May substitute Tailgate.

Popular colors: Onyx Black, Summit White, Indigo Blue Metallic, Light Pewter Metallic and Meadow Green Metallic.

Blazer Owners ... a Closer Look

The impressive driving security of Blazer attracts a buyer who wants to rise above the challenges of daily driving, such as bad weather and road hazards. Typically in their mid-30s to late 40s, Blazer owners find its truck-like capability and enjoyable ride a good fit with their work-hard and play-hard lifestyles.

About Dealer Order Guide inserts

The Dealer Order Guide inserts are your first look at Chevy Truck models for 1999. This information is preliminary and is subject to change. Use these inserts to assist in ordering your initial shipments. Most of your volume should come from the Focus vehicle, which is the model chosen for its sale-ability. It is equipped with the product features that customers want most. (Model, PEG and optional equipment vary by region.) Refer to the Retail Sales Analysis (RSA) to verify or select your dealership's Focus vehicle content. There is also the Feature vehicle, which is the "image" model Chevrolet will profile most in its advertising. This vehicle is meant to capture attention and create consumer awareness.

Feature

4-Door Blazer 4x4 LT with PEG 1SD (image below)



LT Decor with PEG 1SD includes:

- Tilt-Wheel[™] Steering Column and Electronic Speed Control
- Self-Dimming Inside Rearview Mirror
- Self-Dimming Driver-Side Outside Mirror
- Leather Seating Surfaces' and Leather-Wrapped Steering Wheel
- Eight-Way Power Driver and Front-Passenger Seats
- Two-Position Driver Seat Memory Feature
- . Power Windows, Door Locks and Mirrors
- Overhead Console and Rear Compartment Shade
- Premium Suspension Package (ZW7)†
- P235/70-R15 Tires and Aluminum Wheels
- ETR AM/FM Stereo with Seek-Scan, Cassette Player,
 Digital Clock and Six Speakers
- Remote Keyless Entry with Content Theft Alarm
- HomeLink 3-Channel Programmable Transmitter
- Foglamps
- Electronic Climate Control
- Liftglass with Liftgate** and Luggage Carrier.

*May substitute Premium Cloth trim. 'May substitute Z85 Touring Suspension. '*May substitute Tailqate.



Custom Cloth available in Beige, Graphite and Medium Gray standard on Base, LS.

Seat Styles





Wheels

Standard 15" argent steel wheel with black hubcap and bright trim ring — 2WD models.



Standard 15" argent steel wheel with black hubcap and bright trim ring -4x4 models.



(RPO N60) Optional 15" aluminum torqued 5-spake wheel with machinedface argent ports, 2WD only. Standard with LS and LT trim.



(RPO N90) 15" aluminum 5-spoke wheel available only on 4-Door 4x4 modeis. Standard with LS, optional on Base models.




15" aluminum directional wheel, included with LT trim (4-Door only) --4x4 models.



(RPO PA3) Optional 15* aluminum flat 5-spoke wheel. Available on 2-Door 4x4 models only. Standard on LS. optional on



Premium Cloth available in Beige, Graphite and Medium Gray available on LT.



Custom Leather seating surfaces available in Beige, Graphite and Medium Grav --standard on LT.

Most Popular Exterior Colors with Corresponding Interior Color Availability Interior Material Colors

	Beige	Graphite	Medium Gray		
Exterior Colors					
Onyx Black	V	V	V		
Summit White	V	V	V		
Indigo Blue Metallic	~	V	V		
Light Pewter Metallic	/	V	V		
Meadow Green Metallic	V	/	V		
Metailic See order guide for color av	ailability by mode	al.			

Most Popular Exterior Colors by Percentage



Clockwise, at left, are the five colors anticipated to be the most popular Blazer choices for 1999, based on national sales volume. They are listed for reference only. To identify the top-selling colors in your area by model, use the Retail Sales Analysis (RSA).

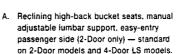
l	
Onyx Black (#41)	15%
Summit White (#50)	14%
Indigo Blue Metallic (#39)	13%
Light Pewter Metallic (#11)	12%
Meadow Green Metallic (#68)	12%
Other colors	34%

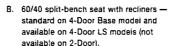
NOTE: New Blazer exterior colors are Sunset Gold Metallic (#60), Meadow Green Metallic (#68) and Victory Red (#74). Emerald Green Metallic (#43) and Apple Red (#72) have been cancelled.











- C. Reclining high-back bucket seats, with 8-way power driver and front-passenger seats and manual lumbar adjustment optional on LT.
- D. Reclining high-back bucket seats with folding seatbacks, dual power lumbar adjustment and B-way power driver and front-passenger seats with driver memory - standard on LT.





P.D.S.E.I. (New-for-'99 features appear in green.)

P.D.S.E.I. is a term used to help organize and explain key features and benefits in five major categories a customer needs and wants. Overall improvements, changes and deletions are highlighted. Please review the supplied information, keeping in mind that this material is provided to you before production start-up — and may change.



PERFORMANCE

• AUTOTRAC ACTIVE TRANSFER CASE (4x4 models) — automatically switches between 2WD and 4WD, based on road conditions. • AUTOMATIC TRANSMISSION ENHANCEMENTS — Vamac pump cover seals make possible better sealing. New clutch plate material is used, which is designed for improved durability and performance. • STANDARD VORTEC 4300 V6 SFI ENGINE — delivers smooth, spirited performance. • DRIVER CONTROL SYSTEM — helps provide impressive driving security.

• BATTERY-RUNDOWN PROTECTION — helps prevent a dead battery. • PLATINUM-TIP SPARK PLUGS — help Vortec engines travel up to 100,000 miles before the first scheduled tune-up.* • EXTENDED-LIFE ENGINE COOLANT — has a first scheduled replacement interval of 5 years or 150,000 miles, whichever comes first.* • BUMPER TO BUMPER WARRANTY — a 3-year/36,000-mile, no deductible, limited warranty, 24-Hour Roadside

Assistance via a toll-free hot line and Courtesy Transportation,† if vehicle ever needs warranty work.

SAFETY

• FLASH-TO-PASS — allows driver to flash high-beam headlamps as a passing signal. • CONTENT THEFT ALARM (on vehicles with Remote Keyless Entry) — unauthorized entry at any passenger door automatically triggers lights and horn. For further convenience, and to increase personal security, the interior is illuminated whenever the door handle is lifted. • OUTSIDE, POWER HEATED MIRRORS (driver-side self-dimming on LT models) — larger glass area than mirrors on last year's models helps driver's rearward visibility in inclement weather. • LIFTGLASS-AJAR — provides telltale warning if liftglass is not properly secured. • NEXT GENERATION DRIVER AND RIGHT FRONT-PASSENGER AIR BAGS** WITH KNEE BOLSTERS — designed to be used with safety belts to help protect against injury in certain moderate to severe frontal collisions. • LOCKOUT PROTECTION — prevents doors from locking if keys are inadvertently left in the ignition. • 4-WHEEL DISC ANTI-LOCK BRAKE SYSTEM (ABS) — standard on all models, reduces wheel lockup while braking hard on most slippery surfaces. • 4-WHEEL DISC BRAKES — provide impressive stopping power.

EXTERIOR

• TrailBlazer DECOR PACKAGE (LT 4-Door 4x4 models only — interim availability) — features monochromatic exterior, Z85 Touring Suspension, unique aluminum wheels and unique Two-Tone leather interior with floor-mounted transmission shifter. • THREE NEW EXTERIOR COLORS — Sunset Gold Metallic, Meadow Green Metallic and Victory Red. • LIFTGATE WITH INTEGRAL LIFTGLASS — easy to open and provides flexibility of use. Standard on LS and LT models. The liftglass/dropgate, standard on Base models, is also available for LS and LT models. • BASECOAT/ CLEARCOAT PAINT — not only provides a durable, lustrous finish, but also reduces the severity of water-spotting and etching from acid rain. • TWO-SIDE GALVANIZED STEEL — on major exterior body panels (except roof), makes additional rustproofing unnecessary.

INTERIOR

• POWER FRONT-PASSENGER SEAT — available on LS and standard on LT, features fore/aft, tilt, up/down and, on LT models, a power recliner. • MEMORY SEAT ADJUSTER (LT model driver seat only) — features two settings with 8-way seats for greater customer satisfaction. • STEERING WHEEL-MOUNTED SOUND SYSTEM CONTROLS — an option provides convenient control for mute, program, seek and volume. • BOSE PREMIUM SOUND SYSTEM — features superior "concert-level" sound quality and six Bose speakers, available with some sound systems. An optional multiple CD changer may be added. • MULTIPLE CD CHANGER — available with premium and some uplevel sound systems. Magazine-style holds up to six discs. • SCOTCHGARD* PROTECTOR — on cloth seats, door trim panels and carpet. Resists stains for easy cleanup.

*Maintenance needs vary with different uses and driving conditions. See owner's manual for details. "Always use safety belts and proper child restraints, even with Next Generation air bags. See owner's manual for more safety information. The participating dealerships.

Competitive Models

- Ford Explorer
- · Jeep Grand Cherokee
- Toyota 4-Runner
- · Dodge Durango

New for 1999

- TrailBlazer (interim availability), a new decor package available on 4-Door 4x4 LT models, boasts styling features that say "outdoors" to admiring observers. Included are unique aluminum wheels, Z85 Touring Suspension, monochromatic exterior with bronze emblems and unique Two-Tone leather interior with floormounted transmission shifter.
- An Autotrac active transfer case replaces the 2-speed electronic shift transfer case. Autotrac, in ATC mode, is standby 4WD, providing 100 percent rear-wheel drive until road conditions call for a change to split torque between front and rear wheels. Once speeds of front and rear prop shafts are equalized, the transfer case automatically returns to its standby mode until another speed differential occurs.
- An available Bose premium sound system features an amplifier and six Bose speakers.
- A multiple CD changer is available with some uplevel sound systems and all Bose sound systems
- Available steering wheel-mounted sound system controls provide convenient control for mute, program, seek and volume.
- Flash-to-pass feature allows drivers to flash their high beams as a passing signal. Feature operates in both Daytime Running Lamps and low-beam mode, but does not function when high-beams are on.
- Liftglass-ajar warning light provides a telltale warning that the liftglass is not secured.
- Content theft alarm (included with Remote Keyless Entry) triggers an alarm system which activates headlamps and horn when unauthorized entry is attempted.
- Interior tights are illuminated when the door handle is lifted.

Forecasted Percent of Mix		•
SERIES	}	
Blazer 2WD	20%	
Blazer 4x4	80%	
Total	100%	
MODELS		
2-Door	12%	
4-Door	88%	
Total	100%	
TRIM LEVELS	2-DOOR	4-DOOR
Base	15%	7%
LS — (YC3) — Available 2-Door Only	85%	NA
LS — (YC5) — Available 4-Door Only	NA	53%
LT — (YC6) — Available 4-Door Only	NA NA	40%
Total	100%	100%
ENGINES		
Vortec 4300 V6 SFI	100%	
Total	100%	
TRANSMISSIONS		
4-Speed Electronically Controlled		
Automatic with Overdrive	98%	
5-Speed Manual with Overdrive (2-Door only)	2%	
Total	100%	
NA — Not available.		

New for 1999 (contd.)

- Six-way power driver and front-passenger seats available on LS models and 8-way power driver and front-passenger seats standard on LT models. LT models also feature a two-position memory feature for the driver seat.
- Automatic transmission enhancements include Vamac pump cover seals which make possible better sealing. A new clutch plate material is used which is designed for improved durability and performance.

Deletions

 Two exterior colors have been deleted for 1999: Emerald Green Metallic and Apple Red and have been replaced by three new exterior colors: Sunset Gold Metallic, Meadow Green Metallic and Victory Red.

Chevrolet, the Chevrolet Emblem, Blazer and ZR2 are registered trademarks and Chevy, Autotrac and Vortec are trademarks of the General Motors Corporation. Bose is a registered trademark of the Bose Corp. ETR is a registered trademark of the Delco Electronics Corp. HomeLink is a registered trademark of the Prince Corp. © 1998 General Motors Corporation. All rights reserved. 9DZ All information correct at time of printing — 3/98.

1999 BLAZER HIGHLIGHTS

NEW FOR 1999

EXTERIOR

- New larger outside mirrors for improved visibility
- New larger outside power heated mirror (standard with LS models, LT models also include a self dimming driver side mirror)
- New Trailblazer Package (available on 4-door LT models only, interim 1998)

INTERIOR


- New mini module Next Generation driver air bag
- New 6-way power passenger seat and 6-way power driver seat option (available on LS models only)
- New 8-way power passenger seat and 8-way power driver seat (standard on LT models only)
- New 2-position memory driver seat adjuster (standard on LT models only)
- New multi-disc CD changer in floor console (available with uplevel, premium sound systems)
- New premium Bose sound system
- Steering wheel radio mounted controls (available on most models)
- New content theft alarm (with Remote Keyless Entry only)
- Au0 Remote Keyless Entry now a free flow option (includes new content theft alarm)
- New liftglass-ajar telltale warning light

FOUR NEW EXTERIOR COLORS

- Sunset Gold Metallic
- Meadow Green Metallic (replaces Emerald Green)
- Victory Red (replaces Apple Red)
- Indigo Blue Metallic (interim 1998)

POWERTRAIN

New AUTOTRAC transfer case standard (4x4 models only)



STANDARD EQUIPMENT SUMMARY

<u>CHASSIS</u>		BASE	YC3	YC5	YC6
ALTERNATOR:	100 AMPS	S	s	S	S
BATTERY:	HEAVY-DUTY 525 CCA AMPS RUNDOWN PROTECTION	S	s	s	S
BRAKES:	POWER ASSISTED 4-WHEEL DISC, ANTI-LOCK SYSTEM	S	s	S	s
ENGINE:	VORTEC 4300 V6 SFI	s	s	S	s
FUEL CAPACITY:	19 GALLON (2-DOOR)	s	s		
	18 GALLON (4-DOOR)	s	_	s	s
STABILIZER BARS:	FRONT AND REAR	S	s	s	s
SUSP FRONT:	2WD: INDEPENDENT COIL SPRINGS	S	s	S	s
	4X4: INDEPENDENT TORSION BAR	s	Š	Š	š
SUSP REAR:	SEMI FLOATING AXLE, 2-STAGE MULTI-LEAF SPRINGS	S	s	S	s
TRANSFER CASE:	AUTOTRAC (4 X 4 MODELS ONLY)	S	s	s	s
TRANSMISSION:	4-SPEED AUTOMATIC W/OVERDRIVE	s	s	Š	s
		-	-	Ū	•
INTERIOR					
AIR BAGS:	NEXT GENERATION DRIVER AND RIGHT FRONT PASSENGER	s	s	s	s
AIR CONDITIONING:	FRONT	S	s	s	
ASSIST HANDLE:	PASSENGER SIDE	S	s	s	S
CARGO TIE DOWNS:	(FOUR)	S	s	s	Š
CLIMATE CONTROL:	ELECTRONIC, FRONT AUTO COMPUTER CONTROLLED				s
CONSOLE:	SEAT SEPARATOR (2-DOOR)	s	s		
	SEAT SEPARATOR (4-DOOR)	_	_	S	S
CUPHOLDERS:	2-DOOR (4)	Ş	s	-	
	4-DOOR (4)	s	_	S	s
DOOR BEAMS:	SIDE IMPACT	s	s	s	s
DOOR LOCKS:	REAR CHILD SECURITY (4-DOOR ONLY)	S	_	S	s
DOOR TRIM:	LH&RH MOLDED MAP POCKETS MOLDED PLASTIC W/SOFT				
	CLOTH UPPER INSERT W/INTEGRAL PADDED ARMRESTS	S	s	s	
	LH&RH MOLDED MAP POCKETS MOLDED PLASTIC				
	W/SIMULATED LEATHER UPPER INSERT W/INTEGRAL				
	PADDED ARMRESTS	_	_		S
FLOOR COVERING:	COLOR-KEYED CARPETING & CARPETED FLOOR MATS	S	S	s	s
GAGES:	WARNING LIGHT FOR SEAT BELT, ABS/PARKING BRAKE,				
	DIRECTION HAZARD SIGNALS AND HIGH BEAM, GAGE PKG				
	INCLS VOLTMETER, OIL PRESSURE AND ENGITEMP GAGES				
	FUEL GAGE, TRIP ODOMETER & SPEEDOMETER	S	S	S	S
GLASS:	SOLAR-RAY, DEEP TINT W/LT TINT REAR	S			-
	SOLAR-RAY, DEEP TINT W/DK TINT REAR		s	Ş	S
LIGHTING:	DOOR AND ENDGATE-OPERATED DOME & FRONT FLOOR				
	COURTESY W/DELAY ENTRY FEATURE	S	S	S	S
LOCK SYSTEM:	SINGLE TWO-SIDED KEY	S	S	S	s
MIRROR:	INSIDE REARVIEW, DAY/NITE MANUAL	s	s	S	-
	INSIDE REARVIEW, ELECTROCHROMIC				s
POWER POINTS:	DUAL COVERED	-	S	S	s

BLAZER

STANDARD EQUIPMENT SUMMARY

		BASE	YC3	YC5	YC6
RADIO:	ETR/AM/FM STEREO W/DIGITAL CLOCK (INCLS 4 SPEAKERS) ETR/AM/FM STEREO W/SEEK-SCAN, CASSETTE TAPE,	S			
	AUTO TONE CONTROL. SPEED COMPENSATED VOLUME, DIGITAL CLOCK AND THEFT LOCK (INCLS 6 SPEAKERS)		S	S	s
SCOTHGARD:	CARPETED AND CLOTH SEATS AND DOOR TRIM PANELS	S	S	s	S
SEATS:	SPLIT FOLDING REAR	s	s	Š	s
	BUCKET W/MANUAL LUMBAR ADJ (INCLS CONSOLE) (4-DOOR)			s	
	BUCKET W/MANUAL LUMBAR ADJ (INCLS CONSOLE) (2-DOOR)	S	Ş	_	-
	BUCKET W/8-WAY POWER (INCLS CONSOLE)				S
	60/40 RECLINING SPLIT FOLDING FRONT BENCH (INCLS DUAL	_			
05040174	CUPHOLDERS AND STORAGE) (4-DOOR ONLY)	S			
SECURITY:	PASS-LOCK THEFT DETERRENT SYSTEM	S	S	s	S
STOWAGE BOX:	CONTENT THEFT ALARM RH SIDE OF INSTR PANELW/DOOR ACTIVATED LIGHT.	~*			S
STOWAGE BOX.	2-DOOR ALSO INCLS TWO IN REAR SEAT AREA	s	s	s	s
TRAILERING:	WIRING HARNESS 8-LEAD	S	S	S	S
WARNING TONE:	HEADLAMP-ON	S	S	s	S
WINDOW:	SWING-OUT REAR QUARTER (2-DOOR ONLY)	s	S		
EXTERIOR					
BUMPERS:	FRONT : (UPPER BODY COLOR) (ZR2 SPECTRA GRAY)		S		_
	FRONT CHROME	S		S	S
	REAR:				
	2-DOOR (BODY COLOR)	S	S		
	4-DOOR (W/ZY1 BODY COLOR)	S		S	S S
GRILLE:	4-DOOR (W/ZY7 LOWER BODY COLOR) BODY COLOR W/CHROME BAR			S	5
OTTELE.	2-DOOR		s		
	4-DOOR (BODY COLOR) (W/ZY7 UPPER BODY COLOR)				s
	CHROME:				
	2-DOOR	S			
	4-DOOR	S		S	
HEADLAMPS:	HALOGEN COMPOSITE (FLASH TO PASS)	S	s	S	Ş
LIGHTING:	DAYTIME RUNNING WIAUTO HEADLAMP CONTROL	S	S	S	S
MIRRORS:	LH&RH BELOW EYE-LINE TYPE, BLACK, MANUAL	S			
	LH&RH ELECTRIC. REMOTE, HEATED		S	s	
MOI DINGS.	LH&RH ELECTRIC, REMOTE HEATED, LH ELECTROCHROMIC			 S	S S
MOLDINGS: SPARE TIRE:	BODYSIDE, DARK GRAY FULL SIZE, MOUNTED UNDER BODY (4 DOOR ONLY)			5	5
JEARE LIKE:	MOUNTED IN REAR CARGO AREA ON 2 DR W/O P16	s	s	S	s
RECOVERY HOOKS:	FRONT: (4X4 ONLY) (2)	S	S	S	S
WIPERS:	INTERMITTENT (ADJUSTABLE)	S	s	S	S
		-	_	-	-

MODEL AND BODY

Description	Model No.	Body
2-DOOR MODELS		
2-Wheel Drive	CS10516	E55
4-Wheel Drive	CT10516	E55

GVWR, POWER TEAMS AND TIRE CHART (MUST SPECIFY)

MODELS	CS10516	CT10516	CS10516	CT10516	CT10516	CT10516
SUSPENSIONS	Z83 Smooth	Z83 Smooth	Z85 Touring	Z85 Touring	ZM6 Off-Road	ZR2 Wide Stance
RIDE	Solid/Smooth	Solid/Smooth	Sporty/Firm	Sporty/Firm	Very Firm	Very Firm
TRAILERING	Light-Duty	Light-Duty	H-Duty/L-Duty	H-Duty/L-Duty	H-Duty/L-Duty	L-Duty
GVWR RATING	4450	4850	4450	4850	4850	5000
GAWF/GAWR	2200/2600	2500/2600	2200/2600	2500/2700	2500/2700	2500/2700
GVWR	C3G	C6I	C3G	C61	C6I	C5C
TIRES	QCA/QCE	QCE	QBF/QBG	QBF/QBG/QEB	QEB	an
ENGINE	L35	L35	L35	L35	L35	L35
TRANSM/AXLE	M30 GU4 (a)	M30 GU4 (a)	M30 GU4 (a)	M30 GU6 (a)	M30 GU6 (a)	M30 GT4 (b)
	GU6	GU6	GU6	GT4 (b)	GT4 (b)	M50
]	M50 (c)	M50 (c)	M50 (c)	M50 (c)	GT4 (b)
		GU6	GU6 (b)	GU6	GU6	

(a) N/A G80 Locking Differential

AXLE/RATIOS

(b) Reqs G80 Locking Differential

GU4 3.08 GU6 3.42

GT4 3.73

(c) Reqs U16 Tachometer

THE LOWEST NUMERICAL AXLE RATIO HAS BEEN ENGINEERED TO COVER THE WIDEST RANGE OF APPLICATIONS AND OFFER THE BEST FUEL ECONOMY.

MODEL AND BODY

INODEL	AILD DOD!	
Description	Model No.	Body
4-DOOR MODELS		
2-Wheel Drive	CS10506	E55/TB4
4-Wheel Drive	CT10506	E55/TB4

GVWR, POWER TEAMS AND TIRE CHART (MUST SPECIFY)

MODELS	CS10506	CT10506	CS10506	CT10506	CS10506	CT10506
SUSPENSIONS	ZQ1 Smooth	ZQ1 Smooth	Z85 Touring	Z85 Touring	ZW7 Premium	ZW7 Premium
RIDE	Smooth	Smooth	Sporty/Firm	Sporty/Firm	Premium Smooth	Premium Smooth
TRAILERING	Light-Duty	Light-Duty	H-Duty/L-Duty	H-Duty/L-Duty	H-Duty/L-Duty	H-Duty/L-Duty
GVWR RATING	5000	5350	5000	5350	5000	5350
GAWF/GAWR	2500/2700	2800/2700	2500/2800	2800/2900	2500/2700	2800/2700
GVWR	C5C	C3T	C5C	C3T	C5C	C3T
TIRES	QCA/QCE	QCE	QBF/QBG	QBF/QBG/QEB	QBF/QBG	QBF/QBG
						ļ
ENGINE	L35	L35	L35	L35	L35	L35
TRANSM/AXLE	M30 GU4 (a)	M30 GU4 (a)	M30 GU4 (a)	M30 GU6	M30 GU4 (a)	M30 GU6
	GU6	GU6	GU6	GT4 (b)	GU6	GT4 (b)
	ļ					-

(a) N/A G80 Locking Differential

AXLE/RATIOS

(b) Reqs G80 Locking Differential GU4 3.08 GU6 3.42 GT4 3.73

THE LOWEST NUMERICAL AXLE RATIO HAS BEEN ENGINEERED TO COVER THE WIDEST RANGE APPLICATIONS AND OFFER THE BEST FUEL ECONOMY.

2-DOOR BLAZER

No Deletions Allowed. Additional Options/Upgrades (Where Indicated) May be Ordered from the Additional Option Listing.

		BASE	BASE	LS	LS
Preferred Equipment Group		1SA	1SB	1SC	1SD
Body	E55	x	x	×	x
Convenience Group: Tilt Steering Wheel and Speed Control	ZQ3		×	x	x
Luggage Carrier	V54		x	×	х
Radio: ETR AM/FM Stereo w/Seek-Scan Cassette Tape & Clock	UM6		x	N/A	N/A
Console: Overhead, Custom (Incls Compass & Temp Gage)	DK7			x	N/A
Convenience Group: Power Windows, Locks and Mirrors	ZQ6			x	x
Convenience Group: Elec Rr Window Release, Rr Defogger and Wiper/Washer System	ZM8			x	x
LS Decor	YC3			x	x
Mirrors: LH & RH Electric Remote Heated	DK2			×	N/A
Radio: AM/FM Stereo w/Cassette (a)	ULQ			x	x
Suspension: Package: Touring (b)	Z85			×	×
Tachometer:	U16			×	x
Tires: P235/70R15 B/W (c)	QBF		_	×	x
Console: Deluxe (Incls Homelink Transmitter, Compass & Temp Gage)	DK8				x
Keyless Entry: Remote (Incls Content Theft Alarm)	AU0				x
Mirrors: OSRV_LH & RH Elec Remote Heated, LH Electrochromic; ISRV Electrochromic	DD0				x
Seat Adjuster: 6-Way Power Driver	AG1				x

⁽a) UL0: May Substitute (Refer Additional Option Pages; See Radio Equipment)

⁽b) Z85: May Substitute (Refer To Suspension Power Team Chart)

⁽c) QBF: May Substitute (Refer To Suspension Power Team Chart)

4-DOOR BLAZER

No Deletions Allowed. Additional Options/Upgrades (Where Indicated) May be Ordered from the Additional Option Listing.

		BAS	SE SE	LS	LT
Preferred Equipment Group		1SA	SB	1SC	1SD
Body: Tailgate (a)	E55	x	x	(b)	(b)
Convenience Group: Tilt Steering Wheel and Speed Control	ZQ3		x	×	×
Luggage Carrier	V54		x	X	X
Radio: ETR AM/FM Stereo w/Seek-Scan Cassette Tape & Clock	UM6		X	N/A	N/A
Body: Liftgate w/LiftGlass (b)	TB4			X	X
Console: Overhead, Custom (Incls Compass & Temp Gage)	DK7			X	N/A
Convenience Group: Power Windows, Locks and Mirrors	ZQ6			X	X
Convenience Group: Elec Rr Window Release, Defogger & Wiper/Washer System	ZM8			X	X
LS Decor	YC5			λ	N/A
Mirrors: LH & RH Electric Remote, Heated	DK2			X	N/A
Radio: AM/FM Stereo w/Cassette (c)	UL0			X	X X
Seats: Bucket (Incls Console) (d)	AV5			X	N/A
Suspension: Package: Premium (e)	ZW7			X	X
Tachometer:	U16			X	X
Tires: P235/70R15 B/W (f)	QBF			X	X
Air Conditioning: w/Electronic Climate Control	C68				×
Console: Overhead Deluxe (Incls Homelink Transmitter, Compass & Temp Gage)	DK8				X
Fog Lamps	ANL				X
Keyless Entry: Remote (Incls Content Theft Alarm)	AU0 YC6				X
LT Decor	DD0				X
Mirrors: OSRV LH & RH Elec Rem Heated, LH Electrochromic; iSRV Electrochromic	AN3				X
Seat: 8-Way Power Driver and Passenger w/Driver Memory	ANJ		1		X

⁽a) E55: May Substitute TB4 Liftgate (b) TB4: May Substitute E55 Tailgate

⁽c) UL0: May Substitute (Refer Additional Option Pages; See Radio Equipment)

⁽d) AV5: May Substitute AM6 Seat Which Deletes DK7 Overhead Console (e) ZW7: May Substitute (Refer to Suspension Power Team Chart)

⁽f) QBF: May Substitute (Refer to Suspension Power Team Chart)

OPTION	
	ACKNOWLEDGEMENTS:
R8S	Multiple Order Numbers
R8T	Preliminary Invoice
ANL	FOG LAMPS: (N/A 1SA/1SB) (Incl w/1SD 4 Dr Only) (N/A CT10516 Models)
	AXLES, REAR: (Refer GVWR, Power Teams and Tire Chart for Availability)
GU4	3.08 Ratio
GU6	3.42 Ratio
GT4	3.73 Ratio
G80	Locking Differential
UA1	BATTERY: Heavy-Duty 690 CCA Delco Freedom (Incl w/V10 Cold Climate)
	BODY CODE: (Refer Model and Body Section)
E55	Tailgate (N/A ZY7 2-Tone Paint)
TB4	Liftgate (C*10506 Only) (w/1SA or 1SB Reqs ZQ6)
	CARRIERS: (MUST SPECIFY) (CT10516 Only)
PNV	Outside Spare Tire Carrier Not Desired (Incl w/CS10516) (N/A QEB Tires)
P16	Outside Spare Wheel and Tire Carrier (Incls Spare Tire and Cover) (N/A CS10516)
V10	COLD-CLIMATE PACKAGE: (Incls UA1 H.D. Battery & Eng Block Heater)
	CONSOLE: Overhead (Reqs Bkt Seats) (N/A 1SA/1SB)
DK7	Overhead, Custom (Incls Compass & External Temp Gage) (Incl w/1SC)
DK8	Overhead Deluxe (Incls Homelink 3-Channel Programmable, Operates Garage Doors, Lights
	& Other Devices. Enhanced Electronic Display (Incls Trip Computer, Compass & Ext Temp)
	(Incl w/1SD)
\/O0	DECOR: (Refer Standard Equipment for Package Content)
YC3	LS: (2-Door Only) (Incl w/1SC & 1SD)
YC5	LS: w/Exterior Appearance Package (4-Door Only) (Incl w/1SC)
YC6	LT: Luxury (4-Door Only) (Incl w/1SD)
ZQ6	DRIVER CONVENIENCE:
ZQ3	Power Locks, Power Windows and Exterior Remote Heated Mirrors (Incl w/1SC & 1SD)
ZM8	Tift Wheel and Speed Control (Incl w/ 1SB,1SC & 1SD)
ZIVIO	Rear Window Convenience Package (Incl w/1SC & 1SD)
	(Incl Electric Rear Window Release, Rear Window Defogger and Wiper/Washer System) EMISSIONS: (MUST SPECIFY) (Refer Emission Requirements Tab Section)
FE9	Federal Emission Requirements
NG1	CT, DC, DE, MA, MD, NH, NJ, NY, PA, RI, VA Emission Requirements
YF5	California Emission Requirements
NB8	CT, DC, DE, MA, MD, NH, NJ, NY, PA, RI, VA Emission Override (Regs FE9 Emissions)
NC7	Federal Emission Override (Regs YF5 or NG1 Emissions)
L35	ENGINE: Vortec 4300 V6 SFI (Incls Engine & Transmission Oil Coolers)
	GVWR: (MUST SPECIFY) (Suspension & Power Team Chart)
C3G	4450#
C3T	5350#
C5C	5000#
C61	4850#
AU0	KEYLESS ENTRY, REMOTE: (N/A 1SA/1SB) (Incl w/1SD) (Incls Content Theft Alarm)

OPTION	
V54	LUGGAGE CARRIER: Black (Incl w/1SB, 1SC & 1SD)
	MIRRORS:
DK2	Outside Rearview: LH & RH Electric, Remote Heated (Incl w/1SC) (N/A 1SD)
DD0	Outside Rearview: LH & RH Electric, Remote Heated, LH Electrochromic & Inside Rearview Electrochromic
	(Incl w/1SD) (N/A 1SA/1SB/1SC)
	PAINT, EXTERIOR: (Refer Trim Chart for Availability)
ZY1	Solid
ZY7	Custom Two-Tone (Reqs YC5/YC6) (N/A 2-Door) (N/A E55 Tailgate)
	RADIO EQUIPMENT (Incls Enhanced Performance Speaker System)
UM6	Electronically Tuned AM/FM Stereo Radio w/Seek-Scan, Stereo Cassette Tape and
	Digital Clock (Incl w/1SB)
ULO	Electronically Tuned AM/FM Stereo Radio w/Seek-Scan, Auto Tone Control, Digital Clock, Stereo
	Cassette Tape, Theft Lock and Speed Compensated Volume (N/A 1SA/1SB) (Incl w/1S¢ & 1SD)
UNO	Electronically Tuned AM/FM Stereo Radio w/Seek-Scan, Auto Tone Control, Digital Clock, Compact
	Disc Player, Theft Lock and Speed Compensated Volume (N/A 1SA/1SB)
UP0	Electronically Tuned AM/FM Stereo Radio w/Seek-Scan, Auto Tone Control, Digital Clock, Compact
	Disc Player, Stereo Cassette Tape, Theft Lock and Speed Compensated Volume (N/A M50 Trans)
	(N/A 1SA/1SB)
UQ3	Bose Premium Sound System: (Reqs UL0/UN0 Radios) (N/A 1SA/1SB) (N/A w/AM6 Seats)
U1Z	6-Disc Remote CD Changer: (Reqs UL0/UN0; with UN0 Reqs UQ3 Sound System) (N/A 1SA/1SB)
	(N/A w/AM6 Seat)
UK3	Redundant Steering Wheel Audio Controls: (N/A 1SA/1SB)
UL5	Radio Delete (Avail w/1SA Only)
****	SEAT:
AM6	60/40 Reclining Split Folding Front Bench Seat (Incls Storage Armrest & Dual Cuphoide's)
AV5	(N/A 2-Door Models) (N/A 1SD)
AG1	Reclining High Back Buckets (N/A 1SA/1SB on 4 Doors) 6-Way Driver and Passenger Power Adjuster (2-Dr Driver Only) (N/A 1SA/1SB)
AN3	8-Way Power Driver & Passenger (w/Driver Memory) (4DR Only,1SD Only)
7.1.10	(Available Also with Premium Cloth Interior)
KA1	Heated (Driver & Passenger) (Regs Leather Trim)
RYJ	SHADE, REAR COMPARTMENT: (CT10516 w/YC3 & P16 Only) (Std on 4-Door w/YC5 of YC6)
	(N/A CS10516)
ZM5	SHIELD PACKAGE: (4 x 4 Only) (Incls Transfer Case & Front Differential Skid Plates; Fuel Tank & Steering
	Linkage Shield) (Incl w/ZR2 Suspension Package)
CF5	SUNROOF: Electric Tilt and Slide (Incls Mini Console) (N/A 1SA/1SB)
	SUSPENSION PACKAGE: (Refer Suspension & Power Team Chart)
ZQ1	Smooth (4-Door Only)
Z83	Smooth (2-Door Only)
Z85	Touring (Avail 4-Door Also 2-Door w/1SC & 1SD)
ZM6	Off-Road (T10516 Only) (Reqs QEB Tires) (Incls Yellow Bilstein Gas Shocks, Upsized Torsion Bar,
	Jounce Bumpers, and Stabilizer Bar)
ZR2	WIDE STANCE, SPORT PERFORMANCE: (CT10516 Only) (Incls Unique Revised Frame for Wide Tread.
	Front Tread 61.2" is 3.9" Wider than Standard. Rear Tread 59.1" is 3.9" Wider Than Standard. Unique
	Strengthened Front Differential Gears and Drive Axles. Unique Rear Axle with 8.5" Ring Gear, Larger Whl
	Bearings and Longer, Larger Diam. Axle Shafts, Unique Rear Suspension with Revised Multi-Leaf Springs
	and Added Rear Axle Track Bar. Unique 28mm vs 25mm dia. Front Stabiliizer Bar, 46mm Bilstein Gas
	Pressurized Shock Absorbers. ZM5 Underbody Shields. Modified Jack and Spare Tire Stowage Winch.
	Body is 3" higher than Std (Reqs YC3 Decor, GT4 Axle, G80 Locking Differential, QJJ tres,
ZW7	& ZY1 Solid Paint) (N/A 1SA/1SB) (N/A Z82 Trailering)
74A1	Premium Ride (4 Door Only) (Incl w/1SC & 1SD)

OPTION	
	TIRES: (MUST SPECIFY) (B/W: Blackwall, WOL: White Outlined)
	(Incls All Seasons Steel Belted Radial Ply Front, Rear and Spare)
QCE	P205/75R-15 B/W
QCA	P205/75R-15 WOL
QBF	P235/70R-15 B/W (Incl w/1SC/1SD)
QBG	P235/70R-15 WOL
	Off-Road Steel Belted Radial Ply (Front, Rear and Spare)
QEB	P235/75R-15 WOL (4x4 Only) (Reqs Z85/ZM6) (Reqs P16 Carrier On CT10516)
QJJ	31 x 10.5R-15 B/W (Reqs ZR2 Suspension Package)
U16	TACHOMETER: (Incl w/1SC and 1SD)
Z82	TRAILERING SPECIAL EQUIPMENT: Heavy Duty (N/A ZR2 Suspension)
	(Incls Weight Distribution Hitch Platform) (CS105*6 Reqs GU4/GU6 Axle, M30 Trans)
	TRANSMISSION: (MUST SPECIFY)
M30	4-Speed Electronically Controlled Auto w/Overdrive (Incls Brake-Transmission Shift Interlock)
M50	5-Speed Manual w/Overdrive (C*10516 Only) (Regs U16 Tachometer)
	WHEELS:
N60	Aluminum, Argent (Incl w/1SC/1SD) (CS105*6 Only)
N90	Aluminum, Cast (Incl w/1SC/1SD) (CT10506 Only)
PA3	Aluminum, Bright w/Med Gray Accent (Incl w/1SC/1SD) (CT10516 Only)

4-DOOR TRAILBLAZER

No Deletions Allowed. Additional Options/Upgrades (Where Indicated)

May be Ordered from the Additional Option Listing.

Preferred Equipment Group	1SE	士	1
Air Conditioning Automatic Electronic Control	C68	¥	
Body: Liftagte w/Liftglass	TB4	¥	
Console: Overhead, Deluxe (Incls Homelink Transmitter)	DK8	Ť	l
Convenience Group, Tilt Steering & Speed Control	ZQ3	¥	l
Convenience Package, Power Windows, Locks & Mirrors	ZQ6	¥	l
Fog Lamps	ANL	¥	l
Luggage Carrier	V54	k	١
Mirrors: Inside Rearview & Outside Rearview Electrochromic; OSRV Heated Electrochromic	DJ3	×	ł
Radio: ETR AM/FM Stereo Cassette w/Enhanced Speakers (a)	UM6	k	١
Seat, Rear Folding	AM7	k	
Seat: 8-Way Power Driver and Passenger w/Driver Memory	AN3	k	
Suspension: Package: Touring	Z85	k	1
Tachometer:	U16	k	ł
Tires: P235/70R15 B/W (2 Wheel Drive) (b)	QBF	k	
Tires: P235/75R15 B/W On/Off Road (4 Wheel Drive)	QEB	k	
Trailblazer Decor	СТВ	k	Ì

⁽a) UL0: May Substitute UN0 or UP0

⁽b) QBF: May Substitute QBG P235/70R15 OWL

OPTION	
	ACKNOWLEDGEMENTS:
R8S	Multiple Order Numbers
R8T	Preliminary Invoice
	AXLES, REAR: (Refer GVWR, Power Teams and Tire Chart for Availability)
GU6	3.42 Ratio
GT4	3.73 Ratio
G80	Locking Differential
UA1	BATTERY: Heavy-Duty 690 CCA Delco Freedom (Incl w/V10 Cold Climate)
V10	COLD-CLIMATE PACKAGE: (Incls UA1 H.D. Battery & Eng Block Heater)
	EMISSIONS: (MUST SPECIFY) (Refer Emission Requirements Tab Section)
FE9	Federal Emission Requirements
NG1	CT, DC, DE, MA, MD, NH, NJ, NY, PA, RI, VA Emission Requirements
YF5	California Emission Requirements
NB8	CT, DC, DE, MA, MD, NH, NJ, NY, PA, RI, VA Emission Override (Reqs FE9 Emissions)
NC7	Federal Emission Override (Reqs YF5 or NG1 Emissions)
	GVWR: (MUST SPECIFY) (Suspension & Power Team Chart)
C3T	5350#
C5C	5000#
	RADIO EQUIPMENT (Incls Enhanced Performance Speaker System)
UNO	Electronically Tuned AM/FM Stereo Radio w/Seek-Scan, Auto Tone Control, Digital Clock,
	Compact Disc Player, Theft Lock and Speed Compensated Volume
UP0	Electronically Tuned AM/FM Stereo Radio w/Seek-Scan, Auto Tone Control, Digital Clock,
	Compact Disc Player, Stereo Cassette Tape, Theft Lock and Speed Compensated Volume
UQ3	Bose Premium Sound System: (Reqs UL0/UN0 Radios)
U1Z	6-Disc Remote CD Changer: (Reqs UL0/UN0; with UN0 Reqs UQ3 Sound System)
UK3	Redundant Steering Wheel Audio Controls:
	SEAT:
KA1	Heated (Driver & Passenger) (Reqs Leather Trim)
ZM5	SHIELD PACKAGE: (Incls Transfer Case & Front Differential Skid Plates; Fuel Tank
	& Steering Linkage Shield)
CF5	SUNROOF: Electric Tilt and Slide (Incls Mini Console)
050	TIRES: (MUST SPECIFY)
QBG	P235/70R-15 WOL (CS10506 Only)
Z82	TRAILERING SPECIAL EQUIPMENT: Heavy Duty

ZY1 PAINT SCHEMES (W/YC6 INCLS COLOR-KEYED GRILLE)

PLEASE NOTE: Below are the Int Trim Color and Ext Paint Combinations Recommended by Chevrolet.

The only available Color and Trim Combinations are those shown in the Chart below.

				ERIOR COL	JRS
	LEVEL TYPE	Seat Option	Beige	Graphite	Med Gray
STD DECOR				1	
Custom Cloth Reclining Split	AM6*	64H	12H	92H	
Custom Cloth Reclining High	Back Bucket	AV5	64H	12H	92H
LS DECOR					
Custom Cloth Reclining Split	Ponch	AM6*	64H	12H	92H
Custom Cloth Reclining High		AV5	64H	12H	92H
Castom Clour Recinting riigh	Dack Ducket	^\3	0411	120	32N
LT DECOR					
Premium Cloth Reclining Hig	h Back Bucket	AN3	64H	12H	92H
Custom Leather Reclining His	AN3	642	122	922	
	Color	Paint	RECOM	MENDED IN	TERIOR
EXTERIOR COLORS	Code 1	Scheme	TRIM COLORS		
BEIGE, MED MYSTIQUE (MET) 65U	ZY1	X	×	X
BLACK, ONYX	41U	ZY1	×	×	X
BLUE, INDIGO (MET)	39U	ZY1	×	×	Х
COPPER, DK (MET)	69U	ZY1	×	×	х
GOLD, SUNSET (MET)	60U	ZY1	X	x	
GREEN, MEADOW (MET)	68U	ZY1	×	×	x
PEWTER, LT (MET)	110	ZY1	×	×	×
RED, VICTORY	74U	ZY1	Х	х	х
RED, DK CHERRY (MET)	94U	ZY1	х	х	X
WHITE, SUMMIT	500	ZYT	X	×	X

^{* 4} DOOR ONLY


TRAILBLAZER ZY1 PAINT SCHEMES

			INTERIOR
TRI	Seat		
	AT TYPE	Option	Beige
Custom Leather Recl	AN3	642	
i	Color	Paint	i
EXTERIOR COLORS	Code 1	Scheme	
BLACK, ONYX	41U	ZY1	×
BLUE, INDIGO (MET)	39U	ZY1	×
GREEN, MEADOW (M	ET) 68U	ZY1	X
PEWTER, LT (MET)	110	ZY1	×
RED, VICTORY	74U	ZY1	x
WHITE, SUMMIT	50U	ZY1	х

ZY7 PAINT SCHEME BLAZER 4-DOOR (W/YC5) (W/YC6 INCLS UPPER BODY COLOR-KEYED GRILLE)

PLEASE NOTE: Below are the Int Trim Color and Ext Paint Combinations Recommended by Chevrolet. The only available Color and Trim Combinations are those shown in the Chart below.

			1	INT	ERIOR COLO	RS
TRIM LEVEL		Seat				Med
SEAT TYPE		Option		Beige	Graphite	Gray
LS DECOR						
Custom Cloth Reclining Split Bench		AM6		64H	12H	92H
Custom Cloth Reclining High Back Bucket		AV5	1	64H	12H	92H
LT DECOR						
Premium Cloth Reclining High Back Bucket		AN3	1 1	64H	12H	92H
Custom Leather Reclining High Back Bucket		AN3		642	122	922
	Color	Color	Paint	RECOM	MENDED IN	TERIOR
EXTERIOR COLORS	Code 1	Code2	Scheme		TRIM COLO	ORS
BEIGE, MED MYSTIQUE (Met)/PEWTER, LT (Met)	65U	11L	ZY7		X	х
BLACK, ONYX/PEWTER, LT (Met)	41U	11L	ZY7		х	X
BLACK, ONYX/ GOLD, SUNSET (Met)	410	60L	ZY7	х	х	_
BLUE, INDIGO (Met)/GOLD, SUNSET(Met)	39U	60L	ZY7	×	1	
BLUE, INDIGO (Met)/PEWTER, LT (Met)	39U	11L	ZY7		×	×
COPPER, DK (Met)/PEWTER, LT (Met)	69U	11L	ZY7		×	X
GREEN, MEADOW (Met)/GOLD, SUNSET (Met)	68Ú	60L	ZY7	X		
GREEN, MEADOW (Met)/PEWTER, LT (Met)	68U	11L	ZY7		x	х
PEWTER, LT (Met)/BLACK, ONYX	110	41L	ZY7		×	х
RED, VICTORY /PEWTER, LT (Met)	74Ú	11L	ZY7		х	х
RED, DK CHERRY (Met)/GOLD, SUNSET (Met)	94U	60L	ZY7	x		
RED, DK CHERRY (Met)/PEWTER, LT (Met)	94U	11L	ZY7		х	х
WHITE, SUMMIT/BEIGE, MED MYSTIQUE (Met)	50U	65L	ZY7	×		
WHITE, SUMMIT/GOLD, SUNSET(Met)	50U	60L	ZY7	X		
WHITE, SUMMIT/PEWTER, LT (Met)	50U	11L	ZY7			х



BLAZER INTRODUCTION


BLAZER

The 1999 Chevrolet Blazer is offered in both two- and four-wheel drive, 2-door and 4-door models.


Changes on the 1999 Blazer include:

- New Optional AutoTrac Four Wheel Drive (NP8)
- New Sound System Offerings including:
 - -Optional Bose Premium Sound System (UQ3)
 - Optional 6-CD Compact Disc Changer Located in Center Console (U1Z)
 - -Optional Regundant Radio Controls on Steering Wheel (UK3)
- New Front Seating Enhancements Including:
 - -Optional Driver and Passenger 6-way Power Seats with Manual Lumbar Adjustment on LS Models (AG1
 - -Standard Driver and Passenger 8-way Power Seats with Power Lumbar Adjustment
 - -Two Position Driver Memory System on LT (interim availability)
- New Outside Rear View Mirrors with Improved Visibility Including:
 - -Standard Power Remote and Heated on LS Models (DK2)
 - -Standard Power Remote and Heated, with Electrochromic Driver Side on LT

- New TrailBlazer Package (CTB) Including:
 - -Sporty, Monochromatic Exterior with Specific Rocker Moldings
 - -Specific Gold-accented Wheels, Emblems, and Pinstripe
 - -Z85 Touring Suspension with P235/75R15 WOL On-/Off-Road Tires (on 4WD models)
 - -Two-toned Beige Leather-trimmed Seats and Matching Door Panels, Floor-mounted Automatic Transmission, Beige Leather-wrapped Steering Wheel and Shift Knop, and Specific Floor Mats
- New Flash-to-Pass Feature
- New Content Theft Deterrent Included with Remote Keyless Entry
- New Liftglass Ajar Monitor
- New Key Heads with Chevrolet Logo
- New Compact Horn Pad with Improved Visibility and Horn Actuation
- Three New Exterior Colors







MODEL SELECTION SUMMARY


Use the chart below to choose the model that fits your customer's needs. Please note that the Base Payloads shown reflect the maximum allowable weight of cargo that can be carried in a standard model, including occupants. (They are calculated by subtracting curb weight from GVWR.) To calculate payloads for models with optional equipment, please refer to the WEIGHTS section in the back of this book or consult your 1999 GM PROSPEC. Also, the Maximum Trailer Weights shown on the last page of this section are based on vehicles that are properly equipped. See your Chevrolet Truck Order Guide for specific details.

SERIES	MODEL NUMBER/ BODY CODE/ OPTION CODE	PASSENGER CAPACITY (STD./OPT.)	STANDARD ENGINE/ TRANS,	OPTIONAL ENGINE/ TRANS.	GVWR (LB)	GAWR (LB) FRONT/ REAR	BASE PAYLOAD (LB)
		TWO-W	VHEEL-DRIV	E MODELS			
2-DOOR BLAZER	CS10516/ E55/Z83/QCA/QCE or Z85/QBF/QBG	2/2	4300 V6/M5	4300 V6/A4	4450	2200/2600	N/A
4-DOOR BLAZER	CS10506/ E55/ZQ1/QCA/QCE or ZW7/QBF/QBG	3/5/6	4300 V6/A4	_	5000	2500/2700	N -
4-DOOR BLAZER	CS10506/E55 Z85/QBF/QBG	3/5/6	4300 V6/A4	-	5000	2500/2800	N S
		FOUR-	NHEEL-DRI	VE MODELS			
2-DOOR BLAZER	CT10516/ E55/Z83/ QCE	2/:	4300 V6/M5	4300 V6/A4	4850	2500/2600	N/A
2-DOOR BLAZER	CT10516/E65/ Z85/QBF/QBG/ QEB or ZM6/QEB	2/:	4300 V6/M5	4300 V6/A4	4850	2500/2700	NA
2-DOOR BLAZER	CT10516/ZR2/ QJJ	2/:	4300 V6/M5	4300 V6/A4	5000	2500/2700	NA
4-DOOR BLAZER	CT10506/ E55/ZQ1/QCE/QCA or ZW7/ QBF/QBG	5/6	4300 V6/A4	-	5350	2800/2700	NΑ
4-DOOR BLAZER	CT10506/ E55/ or Z85/ QBF/ QBG/QEB	5/6	4300 V6/A4	_	5350	2800/2900	N -

POWERTRAINS

Chevrolet offers a variety of transmissions and axle ratios for Blazer. The following charts detail basic engine, transmission, and axle specifications. See your 1999 Chevrolet Truck Order Guide for specific details.

	ENGINE						
	VORTEC 4300 V6						
Order Code	L35						
Availability	All models						
SAE Net Horsepawer @ rpm	190 @ 4400						
SAE Net Torque lb-ft @ rpm	250 @ 2800						
Fuel System	SFI						
Standard Battery Cold Cranking Amps @ 0° F	525						
Standard Alternator Max. Cap. (Amps)	100						



TRANSMISSIONS						
•	MANUAL 5-SPEED W/OVERDRIVE	ELECTRONIC AUTOMATIC 4-SPEED W/OD AND TORQUE CONVERTER CLUTCH (4L60-E)				
Availability	2-Door Models	All Models				
Transmission Order Code	M50	M30				
Synchronized Speeds	1, 2, 3, 4, 5	-				
Gear Ratios First Second Third Fourth Fifth Reverse	3.49 2.16 1.40 1.00 0.78 3.55	3.06 1.63 1.00 0.70 — 2.29				
Shaft Center Distance (mm)	85	_				

AXLES								
		REA	R AXLE			F	RONT AXLE	:
Availability	4x2 M	lodels		4x4 Models			4x4 Models	
Make	G	GM GM			GM			
Capacity (lb)	2900			2900			2600/2700	
Pinion and Ring Gear Type	Нур	ooid	Hypoid		Hypoid			
Engine Availability	VORTEC 4300 V6 (L35)		VOR	VORTEC 4300 V6 (L35)		VORT	EC 4300 V6	(L35)
Axle Ratio Code	GU4	GU6	GU4	GU6	GT4	GU4	GU6	GT4
Ratio Pinion Teeth Ring Gear Teeth Ring Gear Diameter (in.)	3.08 13 40 7.621	3.42 12 41 7.621	3.08 13 40 7.621	3.42 12 41 7.62	3.73 11 41 7.62	3.08 13 40 7.25	3.42 12 41 7.25	3.73 11 41 7.25

1235 with M50 transmission uses 8.5-inch ring gear diameter.


Note: Axle Ratio availability depends on model, powertrain and emissions selected. See your 1999 Chevrolet Truck Order Guide for details.

TRIM LEVELS

Chevrolet offers Blazer 2-Door in two trim levels: "Base" and "LS" (YC3). The Blazer 4-Door is offered in three trim levels: "Base," "LS" (YC5) and "LT" (YC6). The following chart details major standard features. See your 1999 Chevrolet Truck Order Guide for details.


	CHASSIS EQUIPMENT			
KEY: ■=STANDARD, —	= NOT INCLUDED	BASE	LS	LT
BRAKES	Power-assisted 4-wheel disc.			
EXHAUST	Aluminized stainless steel exhaust system,			
FRAME	All-welded ladder-type, channel design and boxed front-end section.	•	7	
FUEL TANK	2-Door: 19-gallon (approx.) capacity, 4-Door: 18-gallon (approx.) capacity.			
REAR AXLE	Hypoid semi-floating.			
SHOCK ABSORBERS	2WD 2-Door: Front/Rear: 32mm w/Z83. Front/Rear: 46mm w/ Z85 Chassis Packages. 4WD 2-Door: Front/Rear: 32mm w/Z83 Chassis Package. Front: 46mm; Rear: 36mm w/ Z85 Chassis Package. Front/Rear: 46mm w/ ZM6 and ZR2. 2WD 4-Door: Front/Rear: 32mm w/ZQ1 Chassis Package. Front/Rear: 46mm w/ZW7 and Z85 Chassis Packages. 4WD 4-Door: Front/Rear: 32mm w/ZQ1 Chassis Package. Front: 46mm; Rear: 36mm w/ZW7 and Z85 Chassis Packages.			-
STABILIZER BAR	Front: 33mm with all Chassis Packages. Rear: 23mm with Z83. Z85 (2WD), ZQ1, ZW7 and ZM6. 26mm with Z85 (4WD).			
STEERING	Variable integral power 16/13:1.			
SUSPENSION, FRONT	4x2: Independent with computer-selected coil springs. 4x4: Independent with computer-selected torsion springs.	2		
SUSPENSION, REAR	Semi-elliptic two-stage multileaf springs.			
RECOVERY HOOKS	Two front-mounted (4x4 only).		10	
TRANSFER CASE	Electronic shift (4x4 only NP1).			

	EXTERIOR EQUIPMENT		
AIR DAM	Matches upper body color (ZR2 Dark Gray). NOTE: Matches lower body color w/ZY7 paint (ZR2 Dark Gray).	=	
BUMPERS	Front: Chrome w/rubstrip: Body color w/Standard and YC3 2-door. Rear: Painted upper body color: Lower body color w/ ZY7 paint. NOTE: Front and rear bumpers are dark gray on ZR2.	•	



	EXTERIOR EQUIPMENT (CONT.)			
KEY: M = STANDARD, -	= NOT INCLUDED	BASE	LS	LT
GRILLE	Chrome grille (base 2-Door, base 4-Door, and YC5 4-Door). Body color w/chrome bar (YC3 2-Door, ZR2 and YC6 4-Door).	-	ų. Ji	
HEADLAMPS	Halogen composite, (Filash to past	, , , , , , , , , , , , , , , , , , ,	•	
HORN	Dual low- and high-note.			
INSULATION	Hood insulation and cowl-to-fender seals.			
LAMP	Engine compartment and center high-mounted stoplamp.			
LUGGAGE CARRIER	Black, with adjustable front cross bar.			
MIRRORS	RH and LH below-eyeline type, black. Head size 5.5" x 7.5". RH and LH electric below-eyeline type, heated, black. Head size 5.5" x 7.5". RH and LH electric below-eyeline type, neated, black w. LH electric below-eyeline type, neated, black w. LH electric below-eyeline type, neated, black w. LH electric below-eyeline type.	- -	5	-
MOLDING	Bodyside with bright insert and bright wheel opening lip. (Included w/4-door models w/YC5 and YC6). Black windshield surround.	-		
PAINT	Solid (ZY1). Two-Tone (ZY7).	-	T.	-
TIRES	P205/75R15BW all-season steel-belted radials.			
WHEELS	15.0" x 7.0" steel; argent w/black center cap and trim rings. 15.0" x 7.0" cast aluminum wheels.	-		
WINDSHIELD WIPERS	Adjustable intermittent. With rear window wiper/washer, defogger and electric tailgate release.	_	3	
WIRING	8-wire harness for trailering purposes (includes CHMSL).		_ =	
WINDOWS	Swingout rear quarter (2-door only).		•	T

	INTERIOR EQUIPMENT			
AIR CONDITIONING	Front.	Na 1		
CIGARETTE LIGHTER	Located on instrument panel, includes ashtray light. With two auxiliary outlets.	-		
COATHOOKS	LH and RH rear seat. Also two in cargo area on 4-door only.		1	
CONSOLE, OVERHEAD	Includes reading lamps, outside temperature gauge. compass and storage area.			
CONSOLE SEAT SEPARATOR, FLOOR	Requires front bucket seats. Includes dual cupholders.	-		•
CONVENIENCE NET	In cargo area.			
DOMELAMP	Door and endgate-operated dome and front floor courtesy w/delayed entry feature.		_	
DOOR PANELS	Color-keyed plastic with cloth upper inserts, integral padded armrests, and map pockets. Color-keyed plastic with simulated leather upper inserts, integral padded armrests and map pockets.	-	1	_
DOOR SILL PLATE	Black.			
DRIVER'S CONVENIENCE GROUP	Power locks, mirrors and windows. Tilt-Wheel™ and speed control.	_		2
ELECTRONIC CLIMATE CONTROL	Automatically maintains cabin temperature.	_	_	
FLOOR COVERING	Color-keyed full-floor carpeting and carpeted floor mats.			
HEADLINER	Full-foam with color-keyed cloth cover. Includes grab handles over all outboard passenger seating positions.	■	•	
HEATER	Deluxe with side window defoggers.			
HEATING DUCT	Rear seats.	•		
INSTRUMENTATION	Warning lights for seat belt, ABS/parking brake, direction/hazard signals and high-beam. Gauges include voltmeter, oil pressure, engine temperature gauge, fuel, trip odometer, and speedometer.	•		
INSULATION	Provided on dash panel, doors, floor, hood, instrument panel, and cowl-to-fender seal.			
KEYLESS ENTRY	Remote.			
MIRRORS	10-inch rearview with manual ca. n.gnt adjust. Electrochromic 10-inch rearview mirror and heated OSRV mirrors.	-	_	_
RADIOS	ETR AM/FM stereo with seek-scan and digital clock. Includes four speakers. ETR AM/FM stereo cassette radio with seek-scan, auto reverse, and digital clock. Includes six speakers. ETR AM Stereo/FM Stereo cassette radio with seek-scan, ATC, CD player, cassette. TheftLock ^{IM} , speed-compensated volume and digital clock. Includes six speakers.		- -	-
REMINDER TONE	Headlamps on and turn signal on reminder.			
SCOTCHGARD	Scotongard Fabric Protector standard on all cloth seats and door trim banels	#	E	2
SEATS	2-door; Custom cloth front buckets with manual lumbar adjust and a split rear folding seat. 4-door: Custom cloth 60/40 reclining split-folding front bench seat with storage armrest and dual cupholders with a split-folding rear seat.	ı ı	-	-
	4-door: Custom cloth buckets turnio-way power seats with manual lumbar adjust with a solit-rolding rear seat.			



	INTERIOR EQUIPMENT (CONT.)			
KEY: n = STANDARD, -	= NOT INCLUDED	BASE	LS	LT
SEATS (CONT.)	4-door 8-way bower recining buckets with a solutio dind rear seat ann custom leather on seating surfaces. Also includes bower lumbar 4-wa, adjustable headrest and 2-position driver seat memory system (interim Premium doth available as a "delete leather" credit	_		
SECURITY	PassLock [®] theft deterrent system.			
SHADE, CARGO	Rear compartment (4-door model only).	_	111	
SPARE TIRE AND WHEEL	All models include a full-size spare mounted on a steel wheel.	•		
STEERING WHEEL	Four-spoke, deluxe graphite urethane (leather-wrapped w/ LS and LT).			
STORAGE BOX	RH side of instrument panel with door-activated light. 2-door includes two boxes in rear-seat area.	_		
SUNSHADES	Dual padded, color-keyed with elastic straps and RH vanity mirror. Dual padded, color-keyed with elastic straps and LH and RH illuminated vanity mirrors with extenders.	_	_	_
TOOLS	Mechanical jack and wheel wrench with cover located at left rear.			
TRANSMITTER	Programmable 3-channel Homelink® transmitter in deluxe overhead console.			•
WINDOWS	Solar-Ray* deep tint. Light tint in rear. Solar-Ray* deep tint. Dark tint in rear.	_	-	_
	SAFETY EQUIPMENT			
BRAKES	4-wheel anti-lock brakes.	•		-
AIR BAGS* (NEXT GENERATION)	Driver and passenger.		-	•
LAMPS	Daytime running lamps w/automatic neadlamp control.			
DOORS	Side-door guard beams in side doors (includes rear door child safety locks).			
SEAT BELTS	Outboard seating lap and shoulder belts and center seating lap belt.			
STEERING COLUMN	Energy-absorbing steering column.			
STOPLAMP	Center high-mounted stoplamp (CHMSL).		•	
TRANSMISSION	Includes brake/transmission shift interlock (with M30 automatic trans).			; •

^{*} Always wear your safety belts.

PREFERRED EQUIPMENT GROUPS

Preferred Equipment Groups (PEGs) are convenient option packages that can save your customers money. They would pay appreciably more by buying all the options in a Preferred Equipment Group as individual options. (Savings based on a comparison of Manufacturer's Suggested Retail Price of option packages versus MSRP of individual options purchased separately). See your 1999 Chevrolet Truck Order Guide and Vehicle Price Schedule for specific information and prices.

OPTIONS


These options can be ordered individually in addition to the Preferred Equipment Groups if not already included. See your 1999 Chevrolet Truck Order Guide for specific availability and restrictions. The Option Code is listed in **bold type**.

Axies, Rear 3.08 3.42 3.73 Locking Differential	GU4 GU6 GT4 G80
Battery, Heavy-Duty (690 CCA include w/V10 Cold Climate Package)	UA1
Carrier, Luggage (black) Carner, Outside Spare Tire (includes extenor cover)	_
Carner, Outside Spare Tire Not Desired	PNV
Cold-Climate Package (includes heavy-duty battery and engine block heater)	. V 10
Console, Overhead Custom uncludes compass and external temo gage	DK7
Deluxe (Includes home in- 3-chann programmable transmitter lenhand) electronic display with a computer	
compass and exterior temp	DK8

Convenience Package, Driver's	
Tilt Steenng and Speed Control Power Windows, Locks. and	ZQ3
Mirrors	ZQ6
Convenience Package, Rear Window (includes power rear window release rear window defogger, wiper and	
washer system)	ZM8
Emission Systems Federal Federal Override California	FE9 NC7 YF5
CT, DC, DE, MA, MD, NH, NJ, NY, PA, RI VA	NG1 NB8
PA S' VA Override Engine: VORTEC 4300 SFI V6	
Fog Lamps	
thert protection,	AUC

GVWR Ratings 44504850	
5000	
5350	C3T
Liftgate, Rear (C*10506 only)	TB4
Mirrors, Light Sensitive (interior) Elect Outside Rearview and Defogger Mirrors. Light Sensitive (interior) Elect Outside Rearview W.LH Electrochr	. DK2 tric
and Defogger	
Paint, Exterior Solid	. ZY1
Sport Two-Tone (requires YC3) IN/A W E55 tailgate	. ZY 7
Radio Equipment Radio Delete (available with PEG ISA only) ETR AM/FM Stereo Radio	
w/Seek-Scan, Stereo Cassette and Digital Clock	UM6






OPTIONS (CONT.)

ETR AM/FM Stereo Radio with Seel Scan. Automatic Tone Control, Stereo Cassette. Digital Clock, TheftLock™ and Speed-Compensal Volume (includes an enhanced	
performance speaker system)	ULO
ETR AM/FM Stereo Radio with Seek	-
Scan, Automatic Tone Control,	
Compact Disc Player, Digital Clock,	
TheftLock™ and Speed-Compensa	ted
Volume (includes an enhanced spea	ker
system)	
ETR AM/FM Stereo Radio with Seel	
Scan, Automatic Tone Control,	
Compact Disc Player, Remote Cass	ette.
Digital Clock, TheftLock™ and Spee	
Compensated Volume (includes	
an enhanced performance speaker	
system)	UPQ
Multiple CD Changer Llocated in cer	nter .
console,	Ü12
Bose Premimum Sound System	UQ3
Steering Wheel Controls	
Rear Compartment Shade	
(available on 2-door with YC3	
and 016 spare tire mount 1	RV.

Seats	
60/40 Reclining Split Folding Bench	
Seat (includes storage armrest and	
dual cupholders) (N/A on 2-door)	
Reclining High-Back Buckets	AV5
Leather Front Buckets w. Driver and	
Passender 6-way Power Adjust w. Di	riv e :
Klemory (interim availability	ENA
Heated Seats (griver and passenger)	
(regs. leatner trim)	KA1
Driver and Passenger, 6-way Power	
Adjust	AG1
Sunroof, Electric Tilt and Slide	CF5
Shield Package	
(4x4 only includes transfer case and	
front differential skid plates, fuel tank	
and steering linkage shields)	
Suspension Packages	
Smooth (4-door only)	ZQ1
Smooth (2-door only)	Z83
	Z85
Touring	ZM6
Off-Road (T10516 only)	TIMO
Wide Stance Sport Performance	700
(T10516 only)	ZR2
Premium Ride (S/T 10506 only)	ZW7
Tachometer	. U16

Tra. Elizzi Puckade (redure). T. MC6) includet, Sporty, Monochromatic Ex with Specific Rocker Molgings and G	terio [,]
Accents, Z85 Towing Suspension: Ti toned Beige Leather- Trimmed Seats	NO-
Logo: Froor Mounted A.T. Specific Fr Mats and other appointments	CTB
Trailenng Special Equipment, Heavy-E (includes eight-wire harness, neavy-duty flasher, weight distributio platform hitch)	
Transier Case. AutoTrac	NP8
Transmissions 5-speed Manual w/Overdrive 4-speed Electronically Controlled w/Overdrive (includes brake/ transmission shift interlock)	M50 M30
Transmitter, 3-Channel Homelink (regs. DK6 roof console)	UG1
Wheels Painted Medium Gray (requires YC3) Aluminum. Argent (4x2) Aluminum. Cast (4x4)	PA3 N60 N90

		TIRES		
	N SØR = STEEL-BELTED RADIAL PLY AD WOL = WHITE OUTLINE LETTERE		BL = BLACK LETTERED	
TIRE DESC	CRIPTION	7	TRES W/FULL-SIZE SPARE	
P205/75R15	ALS/SBR/BW		QCE & ZCE	
P205/75R15	ALS/SBR/WOL		QCA & ZCA	
P235/70R15	ALS/SBR/BW		OBF & ZBF	
P235/70R15	ALS/SBR/WOL		QBG & ZBG	
P235/75R15	OOR/SBR/WOL		QEB & ZEB	
31X10.5R5LTC	OOR/SBR/BW		QJJ & ZJJ	



DIMENSIONS

MODEL	BLAZER (2-WHEEL DRIVE)		BLAZER (4-WHEEL DRIVE)		
MODEL NUMBER	CS10516/E55	CS10506/E55	CT10516/E55	CT10506/E55	CT10516/E55/ZR2
		EXTERIOR DIN	MENSIONS		
BODY					
Wheelbase (in.) L101	100.5	107.0	100.5	107.0	100.5
Overall Length (in.) L103	176.8	183.3	176.8	183.3	176.8
Overall Height (in.) H431	64.9	64.3	64.5	64.2	64.5
Maximum Width (in.) W103	67.8	67.8	67.8	67.8	71.5
Bumper to Axle (in.) Front L104 Rear L105	34.6 41.7	34.6 41.7	34.6 41.7	34.6 41.7	34.6 41.7
Ground to Top of Rear Load Floor (in.) H502	29.9	29.8	29.5	29.4	29.5
Ground Clearance (in.) Front/Rear H148/H153	8.4/8.1	8.4/7.6	8.3/8.0	8.3/7.5	9.2/8.9
Turning Diameter Curb-to-Curb (ft)	34.8	36.6	35.2	39.5	N/A
Track Width (in.) Front/Rear	55.0/54.6	55.0/54.6	57.2/55.1	57.2/55.1	61.1/59.0
SIGN PANEL AREA (in.)	15 x 46.25	15 x 46.25	15 x 46.25	15 x 46.25	15 x 46.25
		INTERIOR DIN	MENSIONS		
CAB Headroom (in.) Front/Rear Legroom (in.) Front/Rear L34/L51	39.6/38.3 42.4/35.6	39.6/38.3 42.4/36.3	39.6/38.3	39.6/38.3 42.4/36.3	39.6/38.3 42.4/35.6
Shoulder Room (in.) Front/Rear W3/W4	57.7/55.6	57.2/57.2	57.7/55.6	57.2/57.2	57.7/55.6
Hip Room (in.) Front/Rear W5/W6	52.0/40.5	53.6/51.3	52.0/40.5	53.6/51.3	52.0/40.5
Cargo Volume w/Rear Seat (cu ft) ¹	30.2	37.3	30.2	37.3	30.2
Cargo Volume w/Rear Seat Folded (cu ft) V6	66.9	74.1	66.9	74.1	66.9
Load Floor Length w/Rear Seat (in.) at Belt/Floor L205/L203	28.5/35.2	35.1/40.5	28.5/35.2	35.1/40.5	28.5/35.2
Load Floor Length w/Rear Seat Folded (in.) at Belt/Floor	64.1/68.1	70.6/74.6	64.1/68.1	70.6/74.6	64.1/68.1
Maximum Cargo Width @ Floor (in.) W500	53.1	53.1	53.1	53.1	53.1
Inside Width between Wheelhousings (in.) W201	38.1	38.1	38.1	38.1	38.1
Cargo Area Height (in.) H505	34.5	34.6	34.5	34.6	34.5

'Measured floor to roof.

