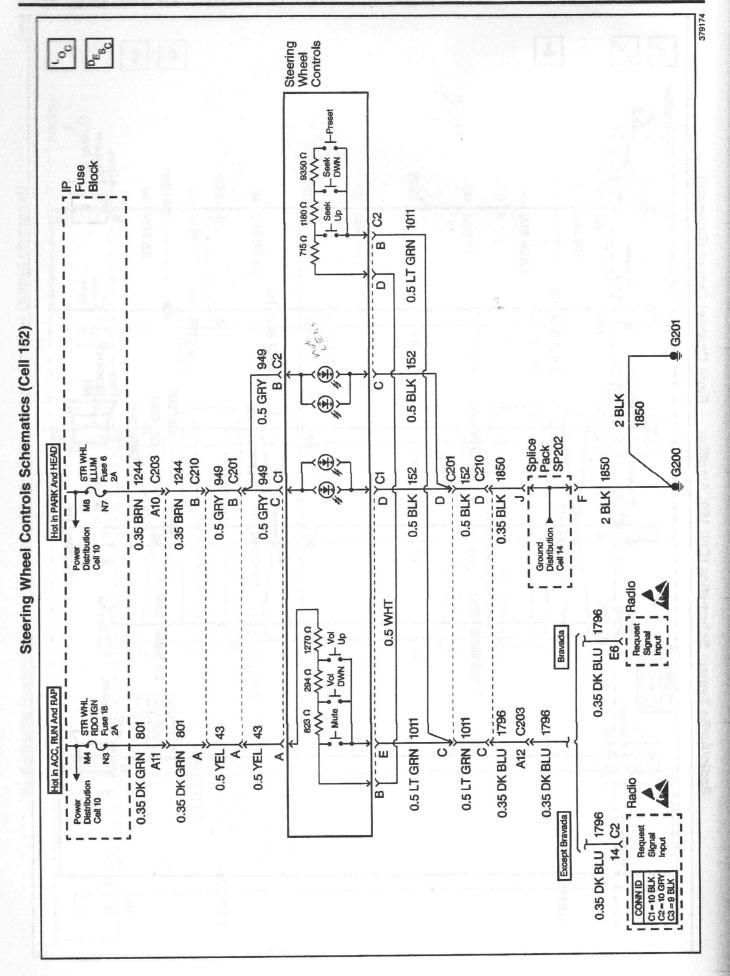
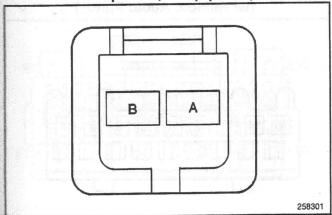
379145 ng S 0 Radio Body E+CData Vehicle Radio Antenna ▼ E+C Data **Envoy Only** S C C203 C474 0.35 DK GRN 835 0.35 DK GRN 835 8 A6 J 15 82 Coaxial Cable Antenna Block 4 C4 Vehicle Instrument Cluster Cell 81 Vehicle | Control Module Radio/Audio System Schematics (Cell 150: Power and Ground (Chevy/GMC)) (VCM) HOT WITH HEAD! AMP SWITCH IN PARK OF HEAD 0.35 DK GRN Dimme Fuse 12 10 A 0.35 DK GRN 389 1220 0.35 GRY 1220 Speed 5 4.31 S205 0.35 GRY 389 10人 C1=BLU C2=RED C3=CLR (WHT) C4=BLK ► SCV In **W P100** E11₹C203 CONN ID 0.35 DK GRN 389 0.35 DK GRN 389 Power Distribution Cell 10 Power Distribution Cell 10 0.5 ORN 340 9 w/o Auto A/C vehicle Powertrain I RDO BATT Fuse 19 15 A -Module (PCM) Hot At All Times 0.5 ORN 340 0.5 ORN 340 Voltage Battery N C101 0.35 DK GRN 389 0.35 DK GRN 389 882 ์ **S240** 2.2L 17 w/Auto A/C C1=BLU C2=BLK Driver Information Display Cell 86 CONN ID Power Distribution Cell 10 w/Utility Only Rear Seat Audio Module Swc Signal 1301 0.35 DK BLU 1796 0.35 DK GRN Steering Wheel Controls Cell 152 0.35 DK GRN 1301 C1=10 BLK C2=10 GRY C3=9 BLK CONN ID 0.5 DK GRN 1301 0.5 DK GRN 1301 Envoy RDO IGN Fuse 24 10 A S290 Hot In ACCY And RUN 0.5 DK GRN 1301 0.5 DK GRN | 1301 Ignition Positive Voltage SP203 ¬ Splice Pack G203 O ZZ Z F12 C203 2 BLK 1050 2 BLK 1050 0.5 BLK 1050 Except Envoy Ground 5 C 0.5 DK GRN 1301 Power ADistribution Cell 10 G Ground Cell 14 G204 0.5 DK GRN 1301 Driver Information Display Center Cell 86 2 BLK 1050 Utility



C205 (Envoy Only) Radio 1405 0.35 LT BLU 1405 0.35 LT BLU 88 Except Envoy 1220 0.35 GRY 1220 0.35 GRY 0 0.35 BARE 2011 0.35 BARE 2011 Shield Ground Ground Shield 8 RH OUT 368 368 0.35 DK GRN/WHT 9 0.35 DK GRN/WHT ප CONN ID C1 = 10 BLK C2 = 10 GRY C3 = 9 BLK 367 367 0.35 BRN/WHT 0.35 BRN/WHT 65 Audio 372 Audlo 372 0.35 BLK/WHT N 0.35 BLK/WHT 등 0.35 BLK 1050 0.35 BLK 1050 <u>ლ</u> 8 + C Date 835 835 0.35 DK GRN 4 0.35 DK GRN B10 340 0.35 ORN 340 0.35 ORN ち BH 5

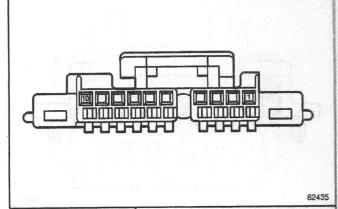
Radio/Audio System Schematics (Cell 150: Remote Audio Player (Chevy/GMC))

### IP Speaker, RH (Uplevel)



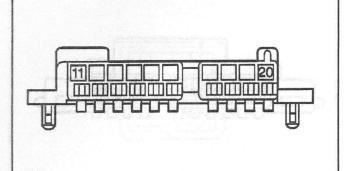
	100000000000000000000000000000000000000	nector Part ormation	• 2-Wa	-Way M Metri-Pack 50 Series (GRN)	
-	Pin	Wire Color	Circuit No.	Function	
Ī	Α	PPL	117	Speaker Return - Right Front	
1	В	LT GRN	200	Speaker Feed - Right Front	

## Radio (All Except Bravada) Connector C1



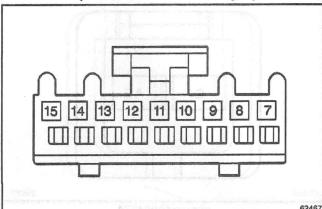
Connector Part Information		<ul> <li>12047531</li> <li>10-Way F Micro-Pack 100 Series (BLK)</li> </ul>	
Pin	Wire Color	Circuit No.	Function
1	GRY	118	Audio Signal - Left Front (w/o Amp)
1	TAN	511	Audio Signal - Left Front (w/ Amp)
2	TAN	201	Audio Signal Left - Front (w/o Amp)
2	ORN/BLK	1546	Audio Return - Front (w/ Amp)
3	DK GRN	117	Audio Signal - Right Front (w/o Amp)
3	LT GRN	512	Audio Signal - Right Front (w/ Amp)
4	LT GRN	200	Audio Signal Right - Front (w/o Amp)
4	BARE	1573	Drain Wire Return - Front Audio (w/ Amp)
5	BLK	1050	Ground
6	PPL/WHT	1382	LED Dimming Signal
7	GRY	1220	Fuse Output - Instrument Panel Lamps
8	The state of the s	_	Not Used (w/o Amp)
8	DK GRN	145	Switched Power Output - Amp Feed (w/ Amp)
9	DK GRN	1301	Fuse Output - Retained Accessory Power
10	ORN	340	Fuse Output - Battery - Type III Fuse

### Radio (All Except Bravada) Connector C2



62477 · 12065785 **Connector Part** • 10-Way F Micro-Pack Information 100 Series (GRY) Circuit Pin Wire Color Function No. 11 Not Used Radio Signal - On 12 PNK 314 (Envoy Only) Remote Radio Control LT GRN 1011 13 Signal (Envoy Only) Not Used (Pick-up) 14 Radio Control Signal -DK BLU 1796 14 Steering Column (Utility) Diagnostic Signal -DK GRN 835 Entertainment and 15 Comfort (Envoy Only) Vehicle Speed Signal -16 DK GRN 389 4000 Pulses Per Mile Speaker Return - Right LT BLU 115 17 Rear (w/o Amp) Audio Signal - Right 546 17 DK BLU Rear (w/ Amp) Audio Signal Right -Rear - Low Level 46 DK BLU 18 (w/o Amp) Audio Return - Rear -DK GRN/ 18 1547 Low Level (w/ Amp) WHT Speaker Return - Left YEL 116 19 Rear (w/o Amp) Audio Signal - Left Rear 19 BRN 599 - Low Level (w/ Amp) Audio Signal - Left Rear 199 20 BRN (w/o Amp) Drain Wire Return -BARE 1574 20 Rear Audio (w/ Amp)

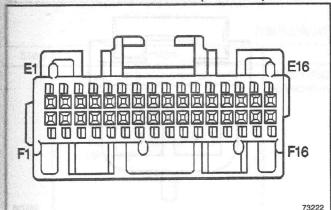
# Radio (All Except Bravada) Connector C3 (w/ Remote Audio Player)



	* The state of the		62467
	nector Part ormation	<ul> <li>12064980</li> <li>9-Way F Micro-Pack 100 Series (BLK) 7</li> </ul>	
Pin	Wire Color	Circuit No.	Function
7	LT BLU	1405	Tape Player Signal - Remote - Audio Communication
8	GRY	1220	Dimming Signal (except Envoy)
9	BARE	701	Drain Wire Return
10	DK GRN/ WHT	368	Remote Radio Signal - Right Audio
11	BRN/WHT	367	Remote Radio Signal - Left Audio
12	BLK/WHT	372	Remote Radio Return - Audio
13	BLK	1050	Ground
14	DK GRN	835	Diagnostic Signal - Entertainment and Comfort
15	ORN	340	Fuse Output - Battery

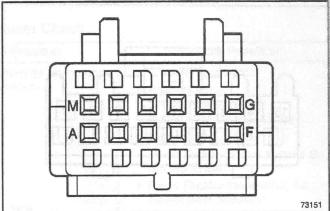
Pin 7 or 14; Signal
to Rodio Control that
Aux is in use?
Pin 15: RAP RDO PWR

#### Radio w/ ATC CD (Bravada)



• 12110115 Connector Part • 32-Way F Micro-Pack Information 100 Series (Blu) Circuit Function Wire Color No. Pin Not Used E1-E11 Speaker Feed -199 E12 BRN Left Rear Speaker Return -YEL 116 E13 Left Rear Speaker Feed -DK GRN 117 E14 Right Front Speaker Feed -E15 LT GRN 200 Right Front 1050 Ground BLK E16 Fuse Output - Battery -340 F1 ORN Type II Fuse Fuse Output - Retained 1301 DK GRN F2 Accessory Fuse Output -Instrument Panel Lamps GRY 1220 F4 - Type III Fuse 1382 Led Dimming Signal **PPL/WHT** F5 Not Used F6-F11 Speaker Feed -TAN 201 F12 Left Front Speaker Return -118 GRY F13 Left Front Speaker Return -F14 LT BLU 115 Right Rear Speaker Feed -F15 DK BLU 46 Right Rear Not Used F16

### Rear Seat Audio Control (Envoy Only)



Connector Part Information		• 12064799 • 12-Way F Micro-Pack 100 Series (BLK)	
Pin	Wire Color	Circuit No.	Function
Α	DK GRN	1301	Fuse Output - Retained Accessory Power
В	BRN	2409	Fuse Output - Retained Accessory Power
С	BLK	1050	Ground
D	PNK	314	Radio Signal - On
E-H	residence la <u>dec</u> urso de la		Not Used
J	DK GRN/ WHT	368	Remote Radio Signal - Right Audio
K	BLK/WHT	372	Remote Radio Return - Audio
L	BRN/WHT	367	Remote Radio Signal - Left Audio
М	LT GRN	1011	Remote Radio Control Signal